Bioengineering AG 8636 Wald, Switzerland Phone +41 (0)55 256 81 11 Fax +41 (0)55 256 82 56

0943-18e KLF

1/18

KLF – At a glance

Bioengineering KLF essentials

General

- In situ sterilizable small benchtop glass reactor no need to move around for sterilization
- The standard bottom drive in the stainless steel bottom provides plenty of space on the lid for comfortable handling of numerous lid connections and allows easy lid removal for maintenance and cleaning
- Bottom drain valve available for easy and sterile sampling and harvest
- Wide variety of options available

Bioengineering KLF for microbial culture (KLFM)

- · Provides best in class oxygen transfer rates due to powerful agitator
- Several gas lines available
- Optional pressure control
- Full sterilization in place with stirred media enables fast sterilization of media with minimal negative impact to media components

Bioengineering KLF for cell culture (KLFC)

- Gentle heating during cultivation by heating jacket
- Low shear force agitation system adapted for cell culture
- · Rounded stainless steel bottom supports mixing even at low rotational speed
- Efficient and careful aeration system with several gas lines
- Individual drives for rotor filter (perfusion system) and agitator available

Bioengineering AG 8636 Wald, Switzerland Phone +41 (0)55 256 81 11 Fax +41 (0)55 256 82 56

0943-18e KLF

2/18

Configurations and specifications

Module Options

- Minimal equipment
- Option
- Not possible
- a Option is only possible if the free lid ports are not already occupied by other options standard system of KLFM has 4, standard system of KLFC has 5 free lid ports.
- b Option is only possible together with option T-piece connection or option stainless steel vessel V1S or if ports of the standard system will be released by removing a probe, dosing line or sampling tube.
- c Option is only possible together with option T-piece connection or if 1 port of the standard system will be released by removing a probe, dosing line or sampling tube.

Vessel		Μ	licrobi	al		Cell	
			KLFM			KLFC	
		2.4 L	3.1 L	3.7 L	2.4 L	3.1 L	3.7 L
Glass vessel	In situ sterilizable glass pressure vessel, single jacket, with stainless steel lid and bottom. To be placed on top of a bench. Incl. stainless steel rupture protection jacket	•	•	•	•	•	•
Stainless steel vessel	In situ sterilizable stainless steel pressure vessel, single jacket, 3 side ports DN25 in the lower vessel wall, viewing glass. With stainless steel lid and bottom. To be placed on top of a bench. DN25 side ports provide 2 free DN12 ports in lid.	0	o	0	-	-	-
Baffles	4x baffles stainless steel 316L	•	•	•	0	0	0
Direct bottom drive with mechanical seal	Direct drive from bottom by brushless DC motor, with mechanical seal, 30–2800 rpm controlled speed	•	•	•	o	o	o
Direct bottom drive with mechanical seal, short shaft	Direct drive from bottom by brushless DC motor, with mechanical seal, 30–2800 rpm controlled speed, short shaft	0	o	0	•	•	•
Direct bottom drive, magnetically coupled	Direct drive from bottom by brushless DC motor, magnetically coupled, 30–2500 rpm controlled speed	o	o	0	o	o	o
Direct top drive with mechanical seal	Direct drive from top by brushless DC motor, with mechanical seal, 30–2800 rpm controlled speed	٥b	٥b	oa	٥c	٥c	۰a
Direct top drive, magnetically coupled	Direct drive from top by brushless DC motor, magnetically coupled, 30–1500 rpm controlled speed	٥b	٥b	۰a	٥c	٥с	۰a
Flat-blade disc agitator	2 flat-blade disc agitator, 6-blades for radial mixing (diameter: see technical data)	•	•	•	-	_	_
Propeller agitator	Propeller agitator for axial mixing (diameter: see technical data)	-	-	-	٠	٠	•
Segment pitched blade agitator	Segment pitched blade agitator for axial mixing (diameter: see technical data)	o	o	o	o	o	o
Airlift draught tube	Stainless steel draught tube incl. agitator. For airlift or agitator driven vertical mixing	o	0	o	o	0	o

Bioengineering AG 8636 Wald, Switzerland Phone +41 (0)55 256 81 11 Fax +41 (0)55 256 82 56

0943-18e KLF

Temperature control				al	Cell			
					KLFC			
		2.4 L	3.1 L	3.7 L	2.4 L	3.1 L	3.7 L	
Electrical heating finger 800 W and cooling finger	Electrical heating finger 800 W and cooling finger with solenoid valve to control temperature during sterilization and cultivation	•	•	•	-	-	-	
Electrical heating finger 800 W and cooling finger, together with electrical heating pad	Electrical heating finger 800 W for in situ full sterilization and additional electrical heating jacket as well as cooling finger with solenoid valve to control temperature during cultivation	o	o	o	•	•	•	
Steam generator BioVap	Steam generator BioVap for sterilization of peripheric components, e. g. bottom drain valve	o	o	o	o	o	0	

Aeration		Μ	licrobi	al		Cell	
			KLFM			KLFC	
		2.4 L	3.1 L	3.7 L	2.4 L	3.1 L	3.7 L
Aeration tube	Aeration tube for submerged aeration. The inlet gas is led to agitator blades for efficient dispersion of bubbles.	0	o	o	-	-	-
Ring sparger	Aeration tube with ring sparger for efficient and careful submerged aeration	•	•	•	o	o	o
Sinter sparger	Aeration tube with sintered metal microsparger for efficient submerged aeration also with low gas flow	-	-	-	٠	•	•
Bubble free aeration	Stainless steel basket with coiled silicone hose for bubble free gas transfer. Inlet and outlet of gas connected by needles and diaphragm	-	-	-	o	o	o
Inlet gas filter, ceramic, autoclavable with needle and check valve	Ceramic gas inlet filter in stainless steel housing, autoclavable, to be connected to in situ sterilized fermentor system by hypodermic needle. Incl. check valve for filter protection	o	o	o	o	o	0
Inlet gas filter, glass fibre, autoclavable with needle and check valve	Glass fibre gas inlet filter in stainless steel housing, autoclavable, to be connected to in situ sterilized fermentor system by hypodermic needle. Incl. check valve for filter protection. Cut off rate 99.9999% for particles and drops of size 0.1 μm	•	•	•	•	•	•
SteriCap for all inlet gas filters instead of needle	All autoclavable inlet gas filters selected will be connected by SteriCap instead of a hypodermic needle to the in situ sterilized fermentor system.	-	-	0	-	-	0
Primary gas module 1 gas, pulsed	1-channel gas supply unit. Pressure control valve, pressure gauge, rotameter for gas flow indication up to 2 vvm Air, needle valve and pulsed solenoid valve. Absolute gas flow rates will be calculated automatically according to vessel volume.	•	•	•	-	-	-
	As above, but up to 500 L/h	0	0	0	-	-	-
	As above, but up to 250 L/h	0	0	0	-	-	-
	As above, but up to 100 L/h	0	0	o	-	-	-
	As above, but up to 40 L/h	0	0	0	-	-	-
	As above, but up to 16 L/h	0	0	0	-	-	-
	As above, but up to 8 L/h	0	0	0	-	-	-
	As above, but up to 5 L/h	0	0	0	-	-	-

BIOENGINEERING Bioengineering AG

8636 Wald, Switzerland Phone +41 (0)55 256 81 11 Fax +41 (0)55 256 82 56

4/18

			KLFM			KLFC	
		2.4 L	3.1 L	3.7 L	2.4 L	3.1 L	3.7 L
Primary gas module 3 gas, pulsed	3-channel gas supply and mixing unit. Each channel with pressure control valve, pressure gauge, rotameter for gas flow indication up to 0.1 / 0.1 / 0.05 vvm Air / 02 / CO2, needle valve and pulsed solenoid valve.	o	o	o	•	٠	•
	Absolute gas flow rates will be calculated automatically according to selec- ted vessel volume.						
	As above, but up to 100, 100 and 16 L/h	0	0	0	0	0	0
	As above, but up to 40, 40 and 8 L/h	0	0	0	0	0	0
	As above, but up to 16, 16, and 8 L/h	0	0	0	0	0	0
	As above, but up to 8, 8 and 5 L/h	0	0	0	0	0	0
	As above, but up to 5, 5 and 2 L/h	0	0	0	0	0	0
Primary gas module 1 gas, MFC	1-channel gas supply unit. Pressure control valve, pressure gauge, rotameter for gas flow indication up to 2 vvm Air, needle valve and thermal mass flow controller up to 2 vvm Air. Absolute gas flow rates will be calculated automatically according to selected vessel volume.	o	o	o	-	-	-
	As above, but up to 500 Ln/h	0	0	0	-	-	-
	As above, but up to 250 Ln/h	0	0	0	-	-	-
	As above, but up to 100 Ln/h	0	0	0	-	-	-
	As above, but up to 40 Ln/h	0	0	0	-	-	-
	As above, but up to 16 Ln/h	0	0	0	-	-	-
	As above, but up to 8 Ln/h	0	0	0	-	-	-
	As above, but up to 5 Ln/h	0	0	0	-	-	-
Primary gas module 3 gas, with 2 pulsed and 1 MFC	3-channel gas supply and mixing unit. Each channel with pressure control valve, pressure gauge, rotameter for gas flow indication up to 0.1 / 0.1 / 0.05 vvm Air / 02 / CO2, needle valve. 1st channel with thermal mass flow controller up to 0.1 vvm Air, 2nd and 3rd channel with pulsed solenoid valve (O2 and CO2). Absolute gas flow rates will be calculated automatically according to selected vessel volume.	o	0	o	o	0	0
	As above, but up to 100, 100 and 16 L/h	0	o	0	0	0	0
	As above, but up to 40, 40 and 8 L/h	0	o	0	0	0	0
	As above, but up to 16, 16, and 8 L/h	0	0	0	0	0	0
	As above, but up to 8, 8 and 5 L/h	0	0	0	0	0	0
	As above, but up to 5, 5 and 2 L/h	0	0	0	0	0	0
Primary gas module 3 gas, with 1 pulsed and 2 MFC	3-channel gas supply and mixing unit. Each channel with pressure control valve, pressure gauge, rotameter for gas flow indication up to 0.1 / 0.1 / 0.05 vvm Air / 02 / CO2, needle valve. 1st and 2nd channel with thermal mass flow controllers up to 0.1 vvm, 3rd channel with pulsed solenoid valve (CO2). Absolute gas flow rates will be calculated automatically according to selected vessel volume.	o	0	o	0	o	o
	As above, but up to 100, 100 and 16 L/h	0	o	o	0	o	0
	As above, but up to 40, 40 and 8 L/h	0	0	0	0	0	o
	As above, but up to 16, 16, and 8 L/h	0	0	0	0	0	0
	As above, but up to 8, 8 and 5 L/h	0	0	0	0	0	0
	As above, but up to 5, 5 and 2 L/h	0	0	0	0	0	0

Bioengineering AG 8636 Wald, Switzerland Phone +41 (0)55 256 81 11 Fax +41 (0)55 256 82 56

5/18

			KLFM			KLFC	
		2.4 L	3.1 L	3.7 L	2.4 L	3.1 L	3.7 L
Secondary gas module 1 gas, pulsed	Additional 1-channel gas supply unit. Pressure control valve, pressure gauge, rotameter for gas flow indication up to 1 vvm O2 (microbial) or 0.1 vvm N2 (cell), needle valve and pulsed solenoid valve. Absolute gas flow rates will be calculated automatically according to	o	o	o	o	o	o
	selected application and vessel volume.						
	As above, but up to 500 Ln/h	0	0	0	0	0	0
	As above, but up to 250 Ln/h	0	0	0	0	0	0
	As above, but up to 100 Ln/h	0	0	0	0	0	0
	As above, but up to 40 Ln/h	0	0	0	0	0	0
	As above, but up to 16 Ln/h	0	0	0	0	0	0
	As above, but up to 8 Ln/h	0	0	0	0	0	0
	As above, but up to 5 Ln/h	0	0	0	0	0	0
Secondary gas module 3 gas, pulsed	Additional 3-channel gas supply and mixing unit. Each channel with pressure control valve, pressure gauge, rotameter for gas flow indication up to 0.1 / 0.1 / 0.05 vvm Air / 02 / C02, needle valve and pulsed solenoid valve. Absolute gas flow rates will be calculated automatically according to selected vessel volume.	0	o	o	o	0	o
	As above, but up to 100, 100 and 16 L/h	0	0	0	0	0	0
	As above, but up to 40, 40 and 8 L/h	0	0	0	0	0	0
	As above, but up to 16, 16, and 8 L/h	0	0	0	0	0	0
	As above, but up to 8, 8 and 5 L/h	0	0	0	0	0	0
	As above, but up to 5, 5 and 2 L/h	0	0	0	0	0	0
Secondary gas module 1 gas, MFC	Additional 1-channel gas supply unit. Pressure control valve, pressure gauge, rotameter for gas flow indication up to 1 vvm O2 (microbial) or up to 0.1 vvm N2 (cell), needle valve and thermal mass flow controller up to 1 vvm O2 (microbial) or up to 0.1 vvm N2 (cell). Absolute gas flow rates will be calculated automatically according to selected application and vessel volume.	o	o	o	o	o	o
	As above, but up to 500 Ln/h	0	0	0	0	0	0
	As above, but up to 250 Ln/h	0	0	0	0	0	0
	As above, but up to 100 Ln/h	0	0	0	0	0	0
	As above, but up to 40 Ln/h	0	0	0	0	0	0
	As above, but up to 16 Ln/h	0	0	0	0	0	0
	As above, but up to 8 Ln/h	0	0	0	0	0	0
	As above, but up to 5 Ln/h	0	0	0	0	0	0
Secondary gas module 3 gas, with 2 pulsed and 1 MFC	Additional 3-channel gas supply and mixing unit. Each channel with pressure control valve, pressure gauge, rotameter for gas flow indication up to 0.1 / 0.1 / 0.05 vvm Air / 02 / CO2, needle valve. 1st channel with thermal mass flow controller up to 0.1 vvm Air, 2nd and 3rd channel with pulsed solenoid valve (O2 and CO2). Absolute gas flow rates will be calculated automatically according to selected vessel volume.	o	0	0	o	0	0
	As above, but up to 100, 100 and 16 L/h	0	0	0	0	0	0
				0			0
	As above, but up to 40, 40 and 8 L/h	0	0	0	0	0	0
	As above, but up to 16, 16, and 8 L/h	0	5		0	5	U
	As above, but up to 8, 8 and 5 L/h	0	0	0	0	0	0

∎oeng∎neer∎ng

Bioengineering AG 8636 Wald, Switzerland Phone +41 (0)55 256 81 11 Fax +41 (0)55 256 82 56

			KLFM			KLFC		
		2.4 L	3.1 L	3.7 L	2.4 L	3.1 L	3.7 L	
Secondary gas module 3 gas, with 1 pulsed and 2 MFC	Additional 3-channel gas supply and mixing unit. Each channel with pressure control valve, pressure gauge, rotameter for gas flow indication up to 0.1 / 0.1 / 0.05 vvm Air / 02 / CO2, needle valve. 1st and 2nd channel with thermal mass flow controllers up to 0.1 vvm, 3rd channel with pulsed solenoid valve (CO2). Absolute gas flow rates will be calculated automatically according to selected vessel volume.	o	o	o	o	o	o	
	As above, but up to 100, 100 and 16 L/h	0	0	0	0	0	0	
	As above, but up to 40, 40 and 8 L/h	0	0	0	0	0	0	
	As above, but up to 16, 16, and 8 L/h	0	0	0	0	0	0	
	As above, but up to 8, 8 and 5 L/h	0	0	0	0	0	0	
	As above, but up to 5, 5 and 2 L/h	0	0	0	0	0	0	
Secondary gas module directed to headspace for surface aeration	Additional sterile filter (same type as chosen for submerged aeration), check valve and hypodermic needle for independent surface aeration with secondary gas module	-	-	-	٥с	٥с	۰a	
Exhaust filter ceramic, sterilized with vessel	Ceramic exhaust gas filter in stainless steel housing, in situ sterilized together with fermentor system. Incl. diaphragm valve to hold pressure during sterilization	o	o	o	o	o	0	
Exhaust filter glass fibre sterilized with vessel	Glass fibre exhaust gas filter, in stainless steel housing, in situ sterilized together with fermentor system. Incl. diaphragm valve to hold pressure during sterilization. Cut off rate 99.9999% for particles and drops of size 0.1 μm	•	•	•	•	•	•	
Exhaust gas condenser, stainless steel	Ventilation via water cooled stainless steel condenser. With connections for cooling water supply and return, incl. closing and adjustment valve for cooling water	•	•	•	o	0	0	

Addition/Transfer		N	licrob	ial		Cell	
			KLFM			KLFC	
		2.4 L	3.1 L	3.7 L	2.4 L	3.1 L	3.7 L
Immersion tube, height adjustable	Height adjustable immersion tube, stainless steel. DN06, with needle connection, incl. needle and silicone hose. For harvest and mechanical level control together with a harvest pump (not included)	ob	٥b	٥a	٥с	٥c	۰a
Rotor filter package 20 µm Agitator bottom drive	Open rotor filter with stainless steel sieve 20 μ m pore size, mounted on bottom driven agitator shaft. To be used with level probe and controller, incl. immersion tube with needle connection and needle for cell free harvest	-	-	-	٥с	٥с	۰a
Rotor filter package 20 µm Agitator top drive	Open rotor filter with stainless steel sieve 20 μ m pore size, mounted on top driven agitator shaft. To be used with level probe and controller, incl. immersion tube with needle connection and needle for cell free harvest	-	-	-	-	-	۰a
Fixed bed package	Stainless steel insert basket for carriers to immobilise cells. With central tube for radial media supply minimising substrate and oxygen gradients. Incl. bypass loop (without pump) and connections for addition of fresh media and for harvest. For perfusion culture of immobilised organisms	ob	٥b	٥a	-	-	۰a
Primary pump module 2x fixed speed	Pump module with 2 fixed speed peristaltic pumps, max. 130 rpm. 2 sets of hoses, 2 hose clamps	o	0	o	0	o	o
Primary pump module 2x fixed, 1x variable speed	Pump module with 2 fixed speed and 1 variable speed peristaltic pumps, max. 130 rpm, reversible. 3 sets of hoses, 3 hose clamps	•	•	•	•	•	•
Secondary pump module 2x fixed speed	Additional pump module with 2 fixed speed peristaltic pumps, max. 130 rpm. 2 sets of hoses, 2 hose clamps	0	0	o	0	0	0
Secondary pump module 2x fixed, 1x variable speed	Additional pump module with 2 fixed speed and 1 variable speed peristaltic pumps, max. 130 rpm, reversible. 3 sets of hoses, 3 hose clamps	o	o	o	o	o	o

BIOENGINEERING Bioengineering AG

8636 Wald, Switzerland Phone +41 (0)55 256 81 11 Fax +41 (0)55 256 82 56

KLFM

7/18

KLFC

			KLFIVI			KLFC	
		2.4 L	3.1 L	3.7 L	2.4 L	3.1 L	3.7 L
Peristaltic pump, variable speed, connected by Profibus	Additional stand-alone peristaltic pump with local and remote speed display and control, 1–100 rpm. Connected by profibus with the BioSCADA system	o	o	o	o	o	o
Bottle incl. lid and filter, with hose and needle	2x autoclavable glass bottles 250 mL, incl. GL45 screw cap with sterile filter and immersion tube, incl. hypodermic needle with cup. Cannot be combined with other bottle options	-	-	o	-	-	•
	2x autoclavable glass bottles 250 mL, incl. GL45 screw cap with sterile filter and immersion tube, incl. double hypodermic needle with cup. Cannot be combined with other bottle options	o	0	-	•	•	-
	3x autoclavable glass bottles 250 mL, incl. GL45 screw cap with sterile filter and immersion tube, incl. hypodermic needle with cup. Cannot be combined with other bottle options	-	-	•	-	-	oa
	3x autoclavable glass bottles 250 mL, incl. GL45 screw cap with sterile filter and immersion tube, incl. 1 single and 1 double hypodermic needle with cup. Cannot be combined with other bottle options	•	•	-	٥c	٥c	-
	4x autoclavable glass bottles 250 mL, incl. GL45 screw cap with sterile filter and immersion tube, incl. hypodermic needle with cup. Cannot be combined with other bottle options	-	-	۰a	-	-	٥a
	4x autoclavable glass bottles 250 mL, incl. GL45 screw cap with sterile filter and immersion tube, incl. 2 single and 1 double hypodermic needles with cup. Cannot be combined with other bottle options	٥b	٥b	-	-	-	-
	5x autoclavable glass bottles 250 mL, incl. GL45 screw cap with sterile filter and immersion tube, incl. hypodermic needle with cup. Cannot be combined with other bottle options	-	-	۰a	-	-	۰a
	5x autoclavable glass bottles 250 mL, incl. GL45 screw cap with sterile filter and immersion tube, incl. 3 single and 1 double hypodermic needles with cup. Cannot be combined with other bottle options	٥b	٥b	-	-	-	-
	6x autoclavable glass bottles 250 mL, incl. GL45 screw cap with sterile filter and immersion tube, incl. hypodermic needle with cup. Cannot be combined with other bottle options	-	-	۰a	-	-	oa
	7x autoclavable glass bottles 250 mL, incl. GL45 screw cap with sterile filter and immersion tube, incl. hypodermic needle with cup. Cannot be combined with other bottle options	-	-	٥a	-	-	٥a
	2x autoclavable glass bottles 250 mL, incl. GL45 screw cap with sterile filter and immersion tube, incl. SteriCap sterile connection system. Cannot be combined with other bottle options	-	-	o	-	-	o
	3x autoclavable glass bottles 250 mL, incl. GL45 screw cap with sterile filter and immersion tube, incl. SteriCap sterile connection system. Cannot be combined with other bottle options	-	-	o	-	-	۰a
	4x autoclavable glass bottles 250 mL, incl. GL45 screw cap with sterile filter and immersion tube, incl. SteriCap sterile connection system. Cannot be combined with other bottle options	-	-	۰a	-	-	۰a
	5x autoclavable glass bottles 250 mL, incl. GL45 screw cap with sterile filter and immersion tube, incl. SteriCap sterile connection system. Cannot be combined with other bottle options	-	-	۰a	-	-	٥a
	6x autoclavable glass bottles 250 mL, incl. GL45 screw cap with sterile filter and immersion tube, incl. SteriCap sterile connection system. Cannot be combined with other bottle options	-	-	۰a	-	-	٥a
	7x autoclavable glass bottles 250 mL, incl. GL45 screw cap with sterile filter and immersion tube, incl. SteriCap sterile connection system. Cannot be combined with other bottle options	-	-	۰a	-	-	۰a
Double hypodermic needle incl. hoses, 1 piece	Double hypodermic stainless steel needle for sterile connection of 2 hoses to 1 lid port of fermentor vessel. Incl. hoses. Provides 1 free lid port	-	-	0	-	-	0

Bioengineering AG 8636 Wald, Switzerland Phone +41 (0)55 256 81 11 Fax +41 (0)55 256 82 56

8/18

			KLFM			KLFC	
		2.4 L	3.1 L	3.7 L	2.4 L	3.1 L	3.7 L
Sterile case	3x Stainless steel sterile case with built-in sterile filter and steam trap. For steam sterilization and subsequent save and sterile storage of hypodermic needles	o	o	o	o	o	o
	6x Stainless steel sterile case with built-in sterile filter and steam trap. For steam sterilization and subsequent save and sterile storage of hypodermic needles	o	o	o	o	o	o
Sampling system with needle incl. glass tube	Sampling system with GL32 glass tube for hygienic sampling. Incl. needle and sampling tube stainless steel Di 3.5 mm	-	-	•	-	-	-
Sampling system with needle incl. glass tube. With inocucula-tion port	Sampling system with GL32 glass tube for hygienic sampling. Incl. needle and sampling tube stainless steel Di 3.5 mm. T-piece and stainless steel con- nection piece with DN12 diaphragm interface for inoculation, incl. cup	•	•	-	-	-	-
Sampling system with needle incl. glass tube. With harvest bottle connection	Sampling system with GL32 glass tube for hygienic sampling. Incl. needle and sampling tube stainless steel Di 3.5 mm. T-piece and GL45 bottle screw cap autoclavable incl. sterile filter and immersion tube, for harvest	-	-	-	•	•	•
Sampling system with SteriCap incl. glass tube	Sampling system with GL32 glass tube for hygienic sampling. Incl. SteriCap and sampling tube stainless steel Di 3.5 mm. Alternative to other sampling systems	-	-	o	-	-	-
Sampling system with SteriCap incl. glass tube. With harvest bottle connection	Sampling system with GL32 glass tube for hygienic sampling. Incl. SteriCap and sampling tube stainless steel Di 3.5 mm. T-piece and GL45 bottle screw cap autoclavable incl. sterile filter and immersion tube, for harvest. Alterna- tive to other sampling systems	-	-	-	-	-	0
T-piece and connection piece with DN12 diaphragm	T-piece and stainless steel connection piece with DN12 diaphragm interface to connect an additional dosing line by needle-diaphragm technique. incl. cup. Provides 1 free lid port	-	-	o	o	o	o
DN19 port instead of DN12 port	1 large DN19 lid port instead of 1 standard DN12 lid port	-	-	۰a	-	-	۰a
Bottom drain valve	Bottom drain valve, steamable. Incl. steam supply diaphragm valve	0	0	0	0	0	o
Bottom drain valve with sterile case	Bottom drain valve, steamable. Incl. steam supply diaphragm valve and steri- le case for steam sterilization and subsequent keeping sterile of bottom drain valve	0	o	0	o	0	o
Bottom drain valve with steamable coupling and bottle	Bottom drain valve, steam sterilizable. Incl. diaphragm valve assembly with steam trap, sampling bottle 250mL, hose and sterilizable connection valve for fully closed sampling or harvest	0	o	0	o	0	0

Control unit		N	licrobi	ial	Cell			
			KLFM		KLFC			
		2.4 L	3.1 L	3.7 L	2.4 L	3.1 L	3.7 L	
Agitation Speed Control	Agitation speed measurement and control. Display of speed and controller operation by BioSCADA system	•	•	•	•	•	•	
Temperature Control	Sterilizable Pt100 temperature probe and temperature controller, activating actuators of heating/cooling system. Display of temperature and controller operation by BioSCADA system	•	•	•	•	•	•	
pH Control	Sterilizable pH probe and pH controller, activating actuators (base and acid pump, CO2 valves). Display of pH and controller operation by BioSCADA system	•	•	•	•	•	•	
pO2 Control	Sterilizable DO (pO2) probe with DO controller, activating actuators and secondary controllers by configurable cascade control. Display of pO2 and controller operation by BioSCADA system	•	•	•	•	•	•	
Foam / Level Control	Sterilizable conductive level and foam probe with controller, activating dosing or harvest pumps. Controller operation by BioSCADA system	•	•	•	•	•	•	

0943-18e KLF

9/18

			KLFM			KLFC	
		2.4 L	3.1 L	3.7 L	2.4 L	3.1 L	3.7 L
I/O package with additional interfaces and controllers	Package consisting of: - 1x RS232 input, connected to universal PID controller - 1x 4-20 mA input, connected to universal PID controller - 2x 4-20 mA input without controller - 4x 4-20 mA outputs (from each universal controller, positive and negative) - 2x digital outputs 24 V, freely configurable All inputs and outputs are available on sockets at the control cabinet housing. Handling of input and output values as well as controller operation by BioSCADA system	•	٠	•	٠	•	•
Redox probe with transmitter, without display	Sterilizable redox (ORP) probe and controller activating actuators (pumps or valves). Display of redox potential and controller operation by BioSCADA system	٥b	٥b	۰a	٥c	٥с	oa
Optical Density probe short, without display	Sterilizable turbidity (optical density) probe and controller activating actua- tors (pumps or valves). Display of turbidity and controller operation by BioSCADA system	οβ	٥b	۰a	٥c	٥с	°a
Balance, 10–35,000 g	Platform scale with display for weight measurement of liquid in bottles or in fermentor vessel. E.g. for consumption measurement of acid, base antifoam, media. Can be used also for gravimetric level control in fermentor vessel. With cable for connection to universal controller via RS232	0	0	0	o	0	0
Balance, 1–16,100 g	Platform scale with display for weight measurement of liquid in bottles. E.g. for consumption measurement of acid, base antifoam, media. With cable for connection to universal controller via RS232	0	0	0	o	0	0
Balance, 1–6,500 g	Platform scale with display for weight measurement of liquid in bottles. E.g. for consumption measurement of acid, base antifoam, media. With cable for connection to universal controller via RS232	o	0	0	o	0	0
Exhaust gas analyzer, O2 and CO2 concentration	Gas analyzer type Exhalyzer to measure concentration of O2 (0–25%) and CO2 (0–10%). Incl. bypass valve in the exhaust gas line, connecting tubes and cables for connection to an universal controller or an I/O module	0	o	o	o	o	0
BioSCADA software package	1 system for up to 6 fermentor units. Runs with windows system software. Installed, ready to use if ordered together with Laptop. Customized main operation screen for system visualization and control. Input of set points, process values, PID parameters for controllers. Trends and historic process data visualization with scalable timeframe. Display of calculated consumption rates of actuators. Programming of cascades and profiles. Calibration of inputs and outputs. Alarm management, event list. Batch processing. Programming of recipes; step sequence program	•	•	•	•	•	•
Laptop	Laptop to run BioSCADA or BioLogg software (installed)	o	0	0	0	0	0
Power supply: Europe, Asia	1x 230 V, 50-60 Hz	•	٠	•	٠	•	•
Power supply: parts of America	1x 110 V, 50-60 Hz	0	0	0	0	0	0

10/18

Additional options

- Possible
- Not possible

Vessel	N	licrob	ial		Cell		
		KLFM			KLFC		
	2.4 L	3.1 L	3.7 L	2.4 L	3.1 L	3.7 L	Order no.
Vessel jacket in stainless steel 316L, including viewing glass and 3 side ports DN25 in the lower vessel wall	o	-	-	-	-	-	25181
Vessel jacket in stainless steel 316L, including viewing glass and 3 side ports DN25 in the lower vessel wall	-	o	-	-	-	-	25182
Vessel jacket in stainless steel 316L, including viewing glass and 3 side ports DN25 in the lower vessel wall	-	-	o	-	-	-	15054
Flat-blade disc agitator, 6-blade, 40 mm outside diameter, for mounting on a 12 mm shaft. Stainless steel 316L	o	o	o	o	o	o	30209
Flat-blade disc agitator, 6-blade, 48 mm outside diameter, for mounting on a 12 mm shaft. Stainless steel 316L	o	o	o	o	o	o	30288
Flat-blade disc agitator, 6-blade, 60 mm outside diameter, for mounting on a 12 mm shaft. Stainless steel 316L	-	o	o	-	o	o	30347
Propeller agitator, 4-blade, 48 mm outside diameter, for mounting on a 12 mm shaft. Stainless steel 316L	o	o	o	o	o	o	30712
Propeller agitator, 4-blade, 66 mm outside diameter, for mounting on a 12 mm shaft. Stainless steel 316L	-	o	o	-	o	o	30713
Segment pitched blade agitator, 2-blade, 48 mm outside diameter, for mounting on a 12 mm shaft. Stainless steel 316L	o	o	o	o	o	o	112862
Segment pitched blade agitator, 2-blade, 66 mm outside diameter, for mounting on a 12mm shaft. Stainless steel 316L	-	o	o	-	o	0	112861

Temperature control	N	licrobi	ial		Cell		
		KLFM			KLFC		
	2.4 L	3.1 L	3.7 L	2.4 L	3.1 L	3.7 L	Order no.
Chiller to provide chilled cooling water for up to 6 KLF units. With circulation pump and 50 L water tank capacity incl. ice bank. 600 W, 1x 110 V, 60 Hz	o	o	o	o	o	o	52503.2
Chiller to provide chilled cooling water for up to 6 KLF units. With circulation pump and 50 L water tank capacity incl. ice bank. 600 W, 1x 230 V, 50 Hz	o	0	o	o	0	o	52503.1
Connection set for connecting water supply and drain of up to 4 KLF units to 1 connection point. Incl. hoses and manifolds	o	o	o	o	o	o	57512

Aeration	N	licrobi	ial		Cell		
		KLFM			KLFC		
	2.4 L	3.1 L	3.7 L	2.4 L	3.1 L	3.7 L	Order no.
Aeration tube for 2.4, 3.1 and 3.7 L vessel, stainless steel 316L (needle connection)	o	o	o	o	o	o	41068
Ring sparger for 2.4 L vessel, stainless steel 316L (needle connection)	0	-	-	0	-	-	32419
Ring sparger for 3.1 L vessel, stainless steel 316L (needle connection)	-	0	-	-	0	-	32420
Ring sparger for 3.7 L vessel, stainless steel 316L (needle connection)	-	-	0	-	-	0	32321
Sintered metal microsparger for 2.4 L vessel, stainless steel 316L (needle connection)	0	-	-	0	-	-	48875
Sintered metal microsparger for 3.1 L vessel, stainless steel 316L (needle connection)	-	o	-	-	o	-	48875
Sintered metal microsparger for 3.7 L vessel, stainless steel 316L (needle connection)	-	-	0	-	-	o	48875

BOENG NEER NG Bioengineering AG

8636 Wald, Switzerland Phone +41 (0)55 256 81 11 Fax +41 (0)55 256 82 56

	KLFM			KLFC				
	2.4 L	3.1 L	3.7 L	2.4 L	3.1 L	3.7 L	Order no.	
SteriCap to connect inlet gas line to fermentor system	o	o	o	0	o	o	48935	
Additional sterile filter for independent surface aeration with check valve and hypodermic needle with cup for directing the gas mixture of the secondary gas supply unit to the head								
space of the fermentor	0	0	0	0	0	0	60436	

Addition/Transfer	N	licrobi	ial		Cell		
		KLFM			KLFC		
	2.4 L	3.1 L	3.7 L	2.4 L	3.1 L	3.7 L	Order no.
Autoclavable glass bottle 250 mL, incl. GL45 screw cap with sterile filter and immersion tube, incl. hypodermic needle with cup	o	o	o	o	o	o	60437
Autoclavable glass bottle 500 mL, incl. GL45 screw cap with sterile filter and immersion tube, incl. hypodermic needle with cup	o	o	o	o	o	o	60438
Autoclavable glass bottle 1000 mL, incl. GL45 screw cap with sterile filter and immersion tube, incl. hypodermic needle with cup	o	0	o	o	o	0	60439
Autoclavable glass bottle 2000 mL, incl. GL45 screw cap with sterile filter and immersion tube, incl. hypodermic needle with cup	o	0	o	0	0	0	60440
Autoclavable glass bottle 5000 mL, incl. GL45 screw cap with sterile filter and immersion tube, incl. hypodermic needle with cup	o	o	o	o	o	o	60441
Stericap for easy, sterile and fully closed connection of dosing lines to DN12 ports. For replacing needles	o	o	o	o	o	o	34349
Stericap for easy, sterile and fully closed connection of harvest or sampling lines to DN12 ports with immersion tube. For replacing needles	o	o	o	o	o	o	47910
T-piece small to merge two hoses to one hose. Autoclavable polymer. For hoses from inner diameter 3 to 4 mm	o	o	o	o	o	0	60521
T-piece large to merge two hoses to one hose. Autoclavable polymer. For hoses from inner diameter 2 to 3 mm	o	o	o	o	o	o	60520
GL45 bottle screw cap autoclavable, with sterile filter and immersion tube, incl. hypodermic needle with cup	o	o	o	o	o	o	57503
Connection piece with DN12 diaphragm interface to connect hoses by needle-diaphragm technique. incl. cup. Stainless steel 316L	o	0	o	0	o	0	41045
Cup DN12 to support diaphragms for needle connection to lid ports DN12. Stainless steel	0	0	0	0	0	0	40658
Immersion tube Di 3 mm, lenght 305 mm, with connection piece for DN12 needle connection. Stainless steel 316L	o	o	o	o	o	o	41069.1
Immersion tube Di 4.5 mm, lenght 305 mm, with connection piece for DN12 needle connection. Stainless steel 316L	o	o	o	o	o	o	41070
Immersion tube Di 4.5 mm height adjustable, with connection piece for DN12 needle connection. For mechanical level control (together with a pump, not included). Stainless steel 316L	o	o	o	o	o	o	20271
Hypodermic needle Di 2 mm with cup for DN12 ports. Stainless steel 316L	o	o	0	o	o	o	41037
Hypodermic needle Di 3.5 mm with cup for DN12 ports. Stainless steel 316L	0	0	0	0	0	0	41038
Hypodermic needle Di 4 mm with cup for DN12 ports. Stainless steel 316L	0	0	0	0	0	0	41039
Rotor filter sieve to be mounted on agitator shaft, height adjustable. Sieve lenght 127 mm, pore size 10 $\mu m.$ Stainless steel	o	0	o	o	o	0	33711.1
Rotor filter sieve to be mounted on agitator shaft, height adjustable. Sieve lenght 127 mm, pore size 20 $\mu m.$ Stainless steel	o	o	o	o	o	o	33711.3
Rotor filter sieve to be mounted on agitator shaft, height adjustable. Sieve lenght 127 mm, pore size 30 $\mu m.$ Stainless steel	o	o	o	o	o	o	33711.4
Rotor filter sieve to be mounted on agitator shaft, height adjustable. Sieve lenght 127 mm, pore size 40 $\mu m.$ Stainless steel	o	o	o	o	o	o	33711.5
Rotor filter sieve to be mounted on agitator shaft, height adjustable. Sieve lenght 127 mm, pore size 75 $\mu m.$ Stainless steel	o	o	o	o	o	o	33711.6
Autoclavable sampling system for sterile sampling, incl. glas tube with cap, hoses and hose clamps, mounting bracket	o	o	o	0	0	0	60443

■ ○ E N G ■ N E E R ■ N G Bioengineering AG 8636 Wald, Switzerland Phone +41 (0)55 256 81 11 Fax +41 (0)55 256 82 56

12/18

Upgrade kits

- Possible
- Not possible

Aeration	M	licrobi	ial		Cell		
		KLFM			KLFC		
	2.4 L	3.1 L	3.7 L	2.4 L		3.7 L	Order no.
1-channel gas supply unit equipped with pressure control valve, pressure gauge, rotameter for gas flow indication up to 500 L/h, needle valve for manual adjustment of maximal gas flow and pulsed solenoid valve for gas flow control	o	o	0	o	0	0	4145.8
Same as above, but for up to 250 L/h	0	0	0	0	0	0	4145.7
Same as above, but for up to 200 L/h	0	0	0	0	0	0	4145.6
Same as above, but for up to 40 L/h	0	0	0	0	0	0	4145.5
Same as above, but for up to 16 L/h	0	0	0	0	0	0	4145.4
Same as above, but for up to 8 L/h	0	0	0	0	0	0	4145.3
Same as above, but for up to 5 L/h	0	0	0	0	0	0	4145.2
3-channel gas supply unit, each channel equipped with pressure control valve, pressure gauge, rotameter for gas flow indication up to 100, 100 and 16 L/h, needle valve for manual adjustment of maximal gas flow and pulsed solenoid valve for gas flow control							4008.3
Same as above, but for up to 40, 40 and 8 L/h	0	0	0	0	0	0	4008.2
Same as above, but for up to 16, 16 and 8 L/h	0	0	0	0	0	0	4008.7
Same as above, but for up to 8, 8 and 5 L/h	0	0	0	0	0	0	4008.6
Same as above, but for up to 5, 5 and 2 L/h	0	0	0	0	0	0	4008.5
1-channel gas supply unit, equipped with pressure control valve, pressure gauge, rotameter for gas flow indication up to 500 L/h, needle valve for manual adjustment of maximal gas flow and thermal mass flow controller for precise measurement and set point control of gas flow up to 500 Ln/h	o	o	o	o	o	o	4265.11
Same as above, but for up to 250 L/h	0	0	0	0	0	0	4265.9
Same as above, but for up to 100 L/h	0	0	0	0	0	0	4265.21
Same as above, but for up to 40 L/h	0	0	0	0	0	0	4265.19
Same as above, but for up to 16 L/h	0	0	0	0	0	0	4265.18
Same as above, but for up to 8 L/h	0	0	0	0	0	0	4265.8
Same as above, but for up to 5 L/h	0	0	0	0	0	0	4265.7
3-channel gas supply unit, each channel equipped with pressure control valve, pressure gauge, rotameter for gas flow indication up to 100, 100, and 16 L/h, needle valve for manual adjustment of maximal gas flow. 1st channel with thermal mass flow controller for precise measurement and set point control of gas flow up to 100 Ln/h, 2nd and 3rd channel with pulsed solenoid valve for gas							
flow control	0	0	0	0	0	0	112530.14
Same as above, but for up to 40, 40 and 8 L/h	0	0	0	0	0	0	112530.13
Same as above, but for up to 16, 16 and 8 L/h	0	0	0	0	0	0	112530.9
Same as above, but for up to 8, 8 and 5 L/h	0	0	0	0	0	0	112530.8
Same as above, but for up to 5, 5 and 2 L/h	0	0	0	0	0	0	112530.7
3-channel gas supply unit, each channel equipped with pressure control valve, pressure gauge, rotameter for gas flow indication up to 100, 100, and 16 L/h, needle valve for manual adjustment of maximal gas flow. 1st and 2nd channel with thermal mass flow controllers for precise measurement and set point control of gas flow up to 100 Ln/h, 3rd channel with pulsed solenoid valve for gas flow control (typically CO2)	ο	o	o	o	o	ο	4267.17
Same as above, but for up to 40, 40 and 8 L/h	0	0	0	0	0	0	4267.16
Same as above, but for up to 16, 16 and 8 L/h	0	0	0	0	0	0	4267.14
Same as above, but for up to 8, 8 and 5 L/h			0	0	0	0	4267.13
Same as above, but for up to 5, 5 and 2 L/h	0	0	0	0	0	0	4267.12
June as above, out for up to 3, 3 and 2 L/n	Ŭ	-	-	Ŭ	~	0	T207.12

0943-18e KLF

Addition/Transfer	N	licrobi	al		Cell		
		KLFM			KLFC		
	2.4 L	3.1 L	3.7 L	2.4 L	3.1 L	3.7 L	Order no.
Pump module with 2 fixed speed peristaltic pumps, max. 130 rpm.							
Incl. 2 sets of hoses (Di 3.5 mm inside pump) and 2 hose clamps	0	0	0	0	0	0	14775
Pump module with 2 fixed speed peristaltic pumps 130 rpm and 1 variable speed reversible peristaltic pump, 1–130 rpm. Incl. 3 sets of hoses (Di 3.5 mm inside pump) and 3 hose clamps	o	0	0	o	o	o	14770

Phone +41 (0)55 256 81 11 Fax +41 (0)55 256 82 56

14/18

Spare parts

- Available
- Not available

Small set of spare parts	N	licrobi	al	Cell			
		KLFM			KLFC		
	2.4 L	3.1 L	3.7 L	2.4 L	3.1 L	3.7 L	Order no.
Content: O-ring set, 2x blind plug 12, 1x mechanical seal, set of silicone tubing, pH buffer 4, pH buffer 7, Diaphragm cleaner Pepsin/HCl	o	-	-	o	-	-	60444
	-	0	-	-	0	-	60445
	-	-	0	-	-	0	60446

Large set of spare parts	Microbial			Cell			
		KLFM			KLFC		
	2.4 L	3.1 L	3.7 L	2.4 L	3.1 L	3.7 L	Order no.
Content: O-ring set, 2x blind plug 12, 1x mechanical seal, set of silicone tubing, pH buffer 4,	o	-	-	o	-	-	60447
pH buffer 7, diaphragm cleaner Pepsin/HCl, DO probe membrane kit, pH electrode, set of quick	-	0	-	-	0	-	60448
connections	-	-	0	-	-	0	60449

Set of filters, glas fibre	Microbial			Cell			
		KLFM			KLFC		
	2.4 L	3.1 L	3.7 L	2.4 L	3.1 L	3.7 L	Order no.
Set of 10 sterile filters, glass fibre, to be inserted in stainless steel housings of inlet and outlet gas							
lines of KLF fermentors. Incl. 1 spare spring, 1 metal seal and 1 support mesh	0	0	0	0	0	0	60450

Set of filters, ceramic	N	licrobi	ial	Cell			
		KLFM			KLFC		
	2.4 L	3.1 L	3.7 L	2.4 L	3.1 L	3.7 L	Order no.
Set of 4 sterile filters, ceramic, to be inserted in stainless steel housings of inlet and outlet gas lines							
of KLF fermentors. Incl. 1 spare spring, 2 metal and 2 EPDM seals	0	0	0	0	0	0	60451

0943-18e KLF

15/18

Technical data

General	2.4 L	3.1 L	3.7 L							
Ambient temperature		5–40 °C								
Relative humidity (non-condensing)		85%								
Operating temperature (cultivation)		Max. 80 °C								
Operating temperature (sterilization)		Max. 130 °C								
Operating pressure		Max. 1.5 barg 21 psig								
Net weight [kg lbs], 1 unit	75 165.4	76 167.5	76 167.5							
Gross weight [kg lbs], 1 unit wrapped	98 216.1	98 216.1 99 218.3 99 218.5								

Utility requirements

Power supply	CEE 7/7, 1x 230 V, 50/60 Hz, 10 A fused NEMA 5-12, 1x 110 V, 50/60 Hz, 16 A fused			
Max. power consumption (110 V) (230 V) [W]	800 1400			
Cooling water supply: connection flow pressure	Hose nipples 6/1 mm 2–4 L/min 0.6–2 bar (8.7–29.0 psig)			
Cooling water return: connection flow pressure	Hose nipples 6/1 mm 2-4 L/min pressureless			
Peak water consumption during cooling at 2 bar, with exhaust cooler	naust Max. 250 L/h			
Average water consumption during cultivation mode	Approx. 60 L/h			
Gas (dry, particle- and oil-free): connection flow pressure Pneumatic plug connection 8/1 or 6/1 mm 5-500 L/h 2.5-10 barg (36.3-14				
Gas consumption	Depending on process parameters			

Vessel	2.4 L	3.1 L	3.7 L	
Recommended working volume [L], max.	1.6	2.0	2.5	
Recommended working volume [L], min. microbial	1.06	1.4	1.66	
Recommended working volume [L], min. cell (with heating blanket)	0.4	0.52	0.61	
Process connections				
12 mm lid ports	9	9	15	
12 mm bottom ports	4	4	4	
Bottom port for agitator	1	1	1	
Motor type		BLDC		
Motor torque [Nm]		0.8		
Motor power [W]		250		
Agitator diameter, standard [mm]				
Flat-blade disc agitator (2x)	40	48	48	
Propeller agitator (1x)	48	66	66	
Segment pitched blade agitator (1x)	48	66	66	
Material glass vessel (product contacted)		Borosilicate		
Material steel parts (product contacted)		316L		
Steel parts surface roughness (product contacted) Ra \leq 0.8 μ m				
Material polymer (product contacted)		EPDM, PTFE, silicone		

0943-18e KLF

Temperature control	2.4 L	3.1 L	3.7 L		
Temp. control range with cooling water (chilled) [°C]		4–125			
KLFM: electrical heater in vessel, bottom port [W]		800			
KLFC: heating blanket (cultivation) heater in vessel (sterilisation [W]	300 800	400 800	400 800		
Heating-up time (full sterilization)	Approx. 2.4 min/°C				
Cooling-down time	Depending on cooling water temperature				
Requirements for external chiller					
Cooling water supply: connection pressure	Hose to nipples 6/1 mm 0.6–2 bar (8.7–29.0 psig)				
Cooling water return: connection pressure	Hose to nipples 6/1 mm pressureless				
Cooling capacity up to 3 units 6 units	400 W, 30 L wa	ter tank capacity 600 W, 50 L w	vater tank capacity		

Aeration	2.4 L	3.1 L	3.7 L			
Rotameter Air for KLFM	0–250 Ln / h	0–250 Ln / h	0–500 Ln / h			
Rotameter Air 02 CO2 for KLFC	0–8 8 5 Ln / h	0–16 16 8 Ln / h	0–16 16 8 Ln / h			
Flow meter Air for KLFM	0–250 Ln / h	0-250 Ln / h [±1.0%, 1:50]				
Flow meter Air 02 CO2 for KLFC	0-8 8 Ln / h [<u>+</u> 1.0 %, 1:50]	0–16 16 Ln / h [<u>+</u> 1.0 %, 1:50]	0-16 16 Ln / h [<u>+</u> 1.0%, 1:50]			
In- and outlet filter	Stainless steel housing. Cu	Stainless steel housing. Cut off rate 99.9999% for particles and drops of size 0.1 μ m				

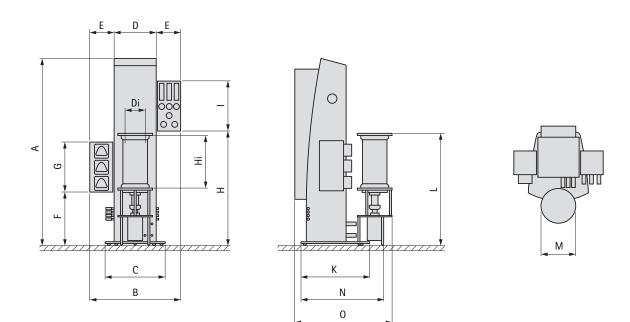
Addition/Transfer	2 L	3.7 L	5 L			
Peristaltic pumps						
Pump head	BioE/Oina					
Fix rpm flow rate hose Di 2.0 mm 3.5 mm	130 35 mL/min 60 mL/min					
Variable rpm flow rate hose Di 2.0 mm 3.5 mm	0-130 0-35 mL/min 0-60 mL/min					
Storage bottles, volume [mL]		250				

Control unit	2 L	3.7 L	5 L				
Communication to Laptop	USB						
		0.150.00.01.00					
Temperature, Pt100 , bottom port		0–150 °C ± 0.1 °C					
Agitator speed controlled		60–2800 rpm ±2 rpm					
pH, gel electrode		2–12 ± 0.05 pH					
p02, amperometric	6 ppb to saturation \pm [1% + 6 ppb]						
Foam and level, conductive on / off	On/off, reaction time						
Free I/Os, RS232 in 4–20 mA in 4–20 mA out 24 V out	1 3 4 2						
Minimum requirements for external PC							
Processor RAM HD optical drive ports OS	PIII, 1.2 GHz 512 MB 20 GB CD USB 2.0 Windows 7						
Screen	Min. 15" color						
Material control tower	Stainless steel AISI 304 + steel 37, varnished						

0943-18e KLF

17/18

Dimensions



Front view

Top view

A [mm]	B [mm]	C [mm]	D [mm]	E [mm]	F [mm]	G [mm]	H [mm]	l [mm]	K [mm]	L [mm]	M [mm]	N [mm]	0 [mm]
1065	510	342	240	135	307	285	652	285	390	638	198	471	555
		Di	Hi										

Side view

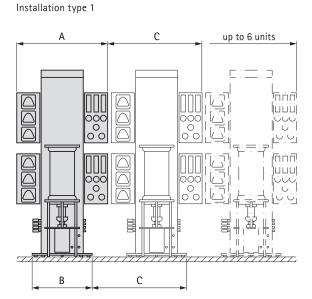
	[mm]	[mm]
KLF 2.4 L	96	300
KLF 3.1 L	115	300
KLF 3.7 L	125	300

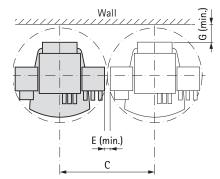
A	B	C	D	E	F	G	H	l	K	L	L	L	L
[inch]													
41.93	20.16	13.46	9.45	5.35	12.17	11.22	25.67	11.22	15.35	25.12	7.80	18.54	21.85

	Di	Hi
	[inch]	[inch]
KLF 2.4 L	3.78	11.81
KLF 3.1 L	4.53	11.81
KLF 3.7 L	4.92	11.81

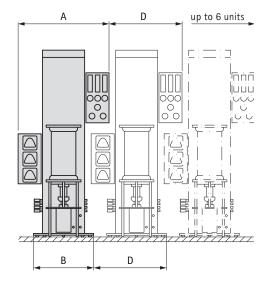
0943-18e KLF

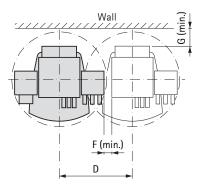
18/18





Top view (installation type 1)





Top view (installation type 2)

A [mm]	B [mm]	C [mm]	D [mm]	E* [mm]	F* [mm]	G* [mm]	
512	342	550	426	35	50	130	
A	В	С	D	E*	F*	G*	
[inch]	[inch]	[inch]	[inch]	[inch]	[inch]	[inch]	
20.157	13.464	21.653	16.771	1.378	1.968	5.118	

* Minimum dimension for maintenance