# Housed Direct Drive Rotary (DDR) Motors Selection Guide



with AKD® Servo Drive Systems

**KOLLMORGEN** 

Because Motion Matters™

### Kollmorgen: Your partner. In Motion.

Every solution comes from a real understanding of the challenges facing machine designers and users.

Innovators consistently rate Kollmorgen as one of their best motion systems manufacturing partners. Whether you are looking for classic servo motors, direct-drive servo motors, stepper motors, drives & amplifiers, gearing, actuation, or CNC & multi-axis motion controllers, Kollmorgen is one of the few companies in the world who actually designs and manufactures all of these products.

Our customers are leaders in many industries such as Aerospace & Defense, Printing, Packaging & Converting, Food & Beverage Processing, Medical Imaging, In Vitro Diagnostics & Laboratory Automation, Pharmaceutical Manufacturing, Material Forming and Cutting, Oil & Gas, and Robotics. Kollmorgen is also a leader in Warehouse Automation, including complete AGV systems, software, awareness and autonomy.

**Our Automation Solutions** can be found on Mars and in space, ships and submarines, O&G drilling and metrology, surgical robots and laser eye surgery, even inside artificial hearts. These are just a few applications that demand high-performance and high-quality while satisfying their specific needs.

**Because motion matters, it's our focus:** Motion can distinctly differentiate a machine and deliver a marketplace advantage by increasing its performance and dramatically improving overall equipment effectiveness (OEE).

High-performance motion can make your customer's machine more reliable and energy-efficient, enhance accuracy and improve operator safety. Motion also represents endless possibilities for innovation.

We've always understood this potential, and thus have kept motion at our core and in our Vison, Mission & Values, relentlessly developing products that offer precise control of torque, velocity and position accuracy in machines that rely on complex motion.





Because Motion Matters™

### Removing the Barriers of Design, Sourcing, and Time

At Kollmorgen, we know that OEM engineers can achieve a lot more when obstacles aren't in the way. So, we clear obstacles in three important ways:

### **Integrating Standard and Custom Products**

The optimal solution is often not clear-cut. Our application expertise allows us to modify standard products or develop totally custom solutions across our whole product portfolio so that designs can take flight.

### **Providing Motion Solutions, Not Just Components**

As companies reduce their supplier base and have less engineering manpower, they need a total system supplier with a wide range of integrated solutions. Kollmorgen offers complete solutions as well as motion subsystems that combine programming software, engineering services and best-in-class motion components.

### **Global Footprint**

With direct sales, engineering support, manufacturing facilities, and distributors spanning the Americas, Europe, Middle East, and Asia, we're close to OEMs worldwide. Our proximity helps speed delivery and lend support where and when they're needed.

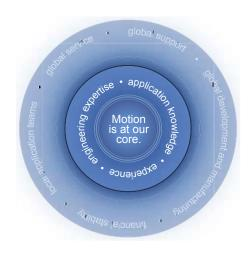
### **Financial and Operational Stability**

Kollmorgen is part of Fortive. A key driver in the growth of all Fortive divisions is the Fortive Business System, which relies on the principle of "kaizen" — or continuous improvement. Using world-class tools, cross-disciplinary teams of exceptional people evaluate processes and develop plans that result in superior performance.

### Kollmorgen: Your partner. In Motion.

### **Table of Contents**

Direct Drive Rotary Motors	4
Housed Direct Drive Rotary® (DDR) Motor	6
Housed DDR Motor System Summary	10
Housed DDR Drawings and Perfomance Data	
D(H)06x	12
D(H)08x	16
D(H)10x	20
D(H)14x	24
Housed DDR Model Nomenclature	27
Custom Applications	28
Co-Engineering Capabilities	29
AKD® Servo Drive	30
AKD Model Nomenclature	34
MOTIONFFRING® Online	35



### **Direct Drive Rotary Motors**

Conventional servo systems commonly have a mechanical transmission which can consist of gears, gearboxes, belts/pulleys or cams connected between the motor and the load. With Direct Drive Rotary Motors, the mechanical transmission is eliminated and the motor is coupled directly to the load.

### Why Use Direct Drive Rotary Motors?

### **Increased Accuracy and Repeatability**

A "precision" planetary gearbox could have a backlash of 1 arc-minute. This can result in the load moving by 1 arc-minute with an absolutely stationary drive motor. Kollmorgen's standard direct drive rotary (DDR) servo motors have repeatability better than 1 arc-second. Therefore, a direct drive motor can hold a position 60 times better than a conventional motor/gearbox.

The increased accuracy of direct drive rotary motors results in a higher quality product out of the machine:

- Print registration is more accurate
- Cut or feed lengths can be held more precisely
- · Coordination with other machine axes is more accurate
- Indexing location is more exact
- Tuning issues due to backlash are eliminated

### **Higher Bandwidth**

Mechanical transmission components impose a limit on how fast a machine can start and stop and also extend the required settling time. These factors limit the possible throughput of a machine

Direct drive rotary motors remove these limitations and allows for much faster start/stop cycles and also provide greatly reduced settling time. Users of direct drive systems have reported up to a 2X increase in throughput.

### Gearbox Servo Motor Servo Motor and Gearbox **Direct Drive** Motor Gearbox Backlash **Improved** Repeatability Arc -DDR Minutes Repeatability 60 Times Better Conventional Rotary Servo with Mechanical Transmission Increased Throughput DDR motors – higher throughput - no start/stop limitations

#### **Improved Reliability and Zero Maintenance**

Gears, belts, and other mechanical transmission parts break. By eliminating these parts and using DDR motors, the reliability of the machine is improved. Gearboxes require periodic lubrication and/or replacement in aggressive start/stop applications. Belts require periodic tightening. There are no time-wear components in a direct drive motor and consequently they require zero maintenance.

### **Fewer Parts**

With direct drive motors, all you need is the motor and the mounting bolts. This often replaces many parts including brackets, guards, belts, pulleys, tensioners, couplings, and bolts, resulting in:

- Fewer parts on the BOM. Less parts to purchase, schedule, inventory and control, and less parts to assemble.
- Assembly time of the servo drops from several hours with the mechanical transmission to several minutes with the DDR.
- Reduced cost. Although a direct drive motor may carry a small price-premium compared to a motor/gearbox with the same torque, consider that there is
  an overall cost reduction when eliminating the parts and labor of all the extra components required in a servo system with mechanical transmission.

#### **No Inertia Matching**

Servo systems with mechanical transmissions require inertia matching that limits the reflected load inertia at 5 to 10 times the motor inertia. If this limitation is not met, the system becomes difficult to control due to instability issues. Inertia matching limitations of mechanical transmission systems often force machine designers to use a larger motor than would otherwise be required just to satisfy the inertia matching requirement.

Such sizing conventions are not required with direct drive rotary motors. Since the motor is directly connected to the load, the inertia of the motor and the load become a common inertia. Therefore, no inertia matching is required when using DDR. DDR applications have run with inertia ratios greater than 11,000:1.

### **Reduced Audible Noise**

Machines with DDR motors have audible noise levels as low as 20 dB less than the same machine with a mechanical transmission.

### Which DDR Product is Right for Your Application?

Kollmorgen's 70 years of electromagnetic and electromechanical design experience combined with our quality and service, allowed us to refine and expand DDR motors into three product categories for easy installation, use, and short lead times: Frameless DDR, Housed DDR, and the Cartridge DDR™. This allows you to select the right DDR solution for your application.

Applications where the load rides on the motor's bearings such as indexing or rate tables



#### **Cartridge DDR Motor**

This motor is the first in the industry to combine the space-saving and performance advantages of Frameless DDR motors with the ease of installation of a full-frame motor. Consisting of a rotor, stator, and factory-aligned high-resolution feedback device, the motor uses the machine's bearings to support the rotor. An innovative compression coupling engages the rotor to the load and the frame of the motor mounts to the machine with a bolt circle and pilot diameter just like a conventional servo motor, saving space and design time and simplifying the overall system.

### Any application with existing bearings

#### **Housed DDR Motor**

The Housed DDR is a housed motor assembly featuring a factory aligned high-resolution feedback device and precision bearings, allowing it to function as the core of rotary indexing and rate table applications. The system can also be used as a flexible indexer, providing programmable, rapid indexing far exceeding the throughput and accuracy of conventional mechanical or variable reluctance indexers.



### Applications where size and weight must be absolutely minimized



### Frameless DDR Motors

Frameless motors include a rotor and stator as separate components which are integrated into, ride on the bearings of, and become a part of the driven load. Frameless motors offer the most compact and lightweight DDR solution available. The KBM™ and TBM series are Kollmorgen's Frameless DDR products. The KBM provides excellent torque/volume with the use of a proprietary neodymium-iron magnet rotor structure and skewed armature assembly. The KBM series is the first UL recognized parts set available on the market. This provides 0EMs with the benefits of UL component ratings for easier agency approval on their machines. The TBM frameless motor is a series of direct drive torque motors designed for applications that require high power in a small, compact form factor with minimized weight and inertia.

### **Need a Solution for Linear Motion Applications?**

Direct Drive Linear (DDL) Motor http://www.kollmorgen.com/en-us/products/motors/direct-drive/direct-drive-linear/

Directly coupling a linear motor to the driven load offers many advantages, including eliminating all mechanical transmissions, such as ball/lead screws, rack & pinions, belts/pulleys, and eliminating gearboxes. This in turn also eliminates backlash and compliance, and other problems associated with these mechanical transmissions.



### Housed Direct Drive Rotary (DDR) Motor

Our Housed Direct Drive Rotary (DDR) motor series offer a high performance, zero maintenance servo solution. They achieve very high torque density through the combination of large diameter, short length, and a high number of magnetic poles.

By pairing the Housed DDR motor series with our wide range of plug-and-play Ethernet-based AKD® servo drives, you can optimize performance and increase the machine's overall effectiveness. The DDR motor can be used as a flexible indexer, providing programmable, rapid, indexing far exceeding the throughput of conventional mechanical or variable reluctance technology indexers. It can also be used for replacing mechanical transmissions such as gearboxes, timing belts, and rack and pinion reducers.

### **The Benefits of Housed DDR Motor**

Zero Maintenance with Greater Accuracy and Higher Bandwith	Smoother velocity and reduced, audible noise				
	Power transmission without backlash				
	<ul> <li>Transmission elements such as couplings, toothed belts, spindles, an other fitted components can be eliminated</li> </ul>				
	No gearboxes, no lubrication required				
Wide Range of Sizes and Torque to Cover any Direct Drive Rotary	Increased performance for the entire system				
(DDR) Application	Flat, compact drive solution				
	• Easily mix / match motors and drives (without serial numbers)				
	Speeds up to 800 rpm for continuous velocity applications				
Simplified, High Torque Density Permanent Magnet Design	Provides more speed and torque vs. variable reluctance motors				
	Rapid indexing of large inertia loads with peak torque up to 990 lb-ft				
	Carry heavy loads for indexing with axial loading up to 12,700 lbs				
	Operate motor with significant offset loads up to 472 lb-ft				
	<ul> <li>Large through bore providing run process fluids, pneumatic, and electrical through center of motor</li> </ul>				
	Reduced audible noise, fewer parts and lower cost of ownership				
	More compact machine and reduced design time				

### Housed Direct Drive Rotary (DDR) Motor



#### **Housed DDR Features**

- · 4 frame sizes
- Robust cross-roller bearing
- Dual bearing option
- IP67 option
- Continuous torque range: 5.8 Nm (4.3 lb-ft) to 339 Nm (250 lb-ft)
- Optimized torque output with high-pole count efficient electromagnetic design
- Integrated high-resolution sine-encoder
- 134,217,728 counts per rev resolution, 27 bits
- Feedback accuracy: +/- 26 arc-sec
- Repeatability better than 1 arc second

### **Housed DDR Motor Advantage**

Consider how a Housed DDR motor improved a medical manufacturing machine.

Product is located at the steel pins on the outside of the machine's turret as shown. The 115 kg load wheel has an inertia of 20 kg-m<sup>2</sup>. There are 96 steel pins for an index angle of 3.5 degrees to move.

The move is accomplished in less than 100 ms.

#### **Housed DDR Benefits**

- Transmission elements such as couplings, toothed belts, spindles, and other fitted components can be eliminated
- Mechanical design is made much simpler
- · Power transmission without backlash
- More compact machinery assemblies
- Increased performance for the entire system

Housed DDR motors are multi-pole (16 to 32) hollow shaft motors with their own bearings and high-resolution encoder system. They are coupled directly to the load and enable very precise and repeatable systems. Housed DDR motors are maintenance free and run more quietly and with better dynamics than systems that use gears, belts, cams or other mechanical transmission components.

### **Realized Housed DDR Motor Benefits**

### The Direct Drive Advantage

The following improvements were observed compared to the previous design that used a mechanical indexer:



### Improved Repeatability

The Housed DDR motor demonstrated a repeatability better than 1 arcsecond which was substantially better than the mechanical indexer.

### No Degradation

Direct drive system performance, accuracy and repeatability do not degrade over time as they do with a mechanical indexer. With a mechanical indexer, as parts wear over time, the accuracy and repeatability degrade.

### **Immediate Stop**

The direct drive system can immediately stop if there is a process error. The mechanical indexer required several cycles to stop which could cause tooling and machine damage.

### **Greatly Reduced Audible Noise**

With the mechanical indexer, the noise was at a level such that two people would have to yell to hear each other. By contrast, if you turned your back to the Housed DDR motor, you could barely detect that it was running.

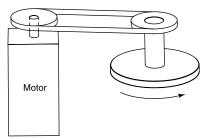
#### **Easy Profile Change**

Motion parameters such as index angle, speed, acceleration, and dwell are very simple to change with the Housed DDR motor. The mechanical indexer does not support flexible motion profiles.

### **Better Value**

The Housed DDR motor is attractively priced compared to the mechanical indexer it replaced. When the other advantages listed above are also considered, the Housed DDR motor was the obvious choice.

### **Application Problem**



### **Solution**

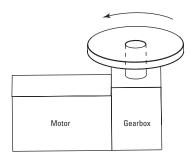


**DDR** 

### **Benefits**

### **Belt/pulley**

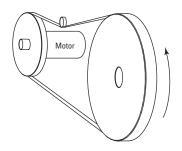
- Zero maintenance
- No belt adjustment/replacement
- No belt compliance
- Better servo performance
- Clean mechanical assembly
- Flat profile
- Quiet
- Reduced number of parts
- Hollow shaft

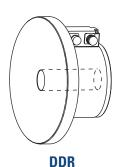




### Gearmotors/right angle/in-line • Zero maintenance

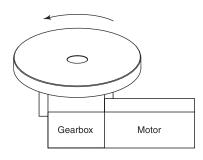
- No gearbox lubrication
- No gearbox backlash
- Better servo performance
- Flat profile
- Quiet
- · Hollow shaft





### **Large Vertical Wheel**

- Zero maintenance
- No belt adjustment/replacement
- No belt compliance
- Better servo performance
- Faster index times
- Clean mechanical assembly
- Quiet
- Reduced number of parts
- Hollow shaft





### **Rotary Indexer**

- Zero maintenance
- No gearbox lubrication
- No gearbox backlash
- Better servo performance
- Quiet
- Reduced number of parts
- · Hollow shaft

### Housed DDR Motor System Summary

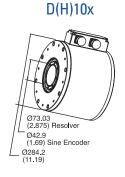
				AKD Servo Drive			Pe	rformand	e	
			AKD-■0060X	AKD-■0120X	AKD-■0240X	Continuo	inuous Torque <sup>1</sup> Peak Torque		Torque	Maximum Speed
						Nm	lb-ft	Nm	lb-ft	RPM
		D061	Х			5.3	3.9	16.9	12.5	500
		D062	X			9.8	7.2	33.5	24.7	500
		D063	X			17.7	13.1	64.4	47.5	500
	S	D081	Х			15.9	11.7	45.0	33.2	500
	240 Volt Systems	D082	X			25.9	19.1	92.2	68.0	300
	Sys	D083	Х			50.4	37.2	160	118	250
	/olt	D101	X			34.6	25.5	129	95.0	300
	40 \	D102	Х			63.4	46.7	227	167	200
co.	2	D103		X		115	85.0	501	370	120
tor		D141		X		108	80.0	367	271	200
Š		D142		Χ		183	135	519	383	120
DR.		D143			Х	339	250	1341	989	60
<b>Housed DDR Motors</b>		DH061	X			5.3	3.9	16.9	12.5	800
se		DH062	X			9.8	7.2	33.5	24.7	800
루		DH063	X			17.7	13.1	64.4	47.5	800
	SMS	DH081	X			15.9	11.7	45.0	33.2	500
	400 / 480 Volt Systems	DH082	X			25.9	19.1	92.2	68.0	500
	olt S	DH083	X			50.4	37.2	160	118	500
	) 02	DH101	X			34.6	25.5	129	95.0	300
	7 48	DH102	X			63.4	46.7	227	167	300
	400	DH103		X		115	85.0	501	370	250
		DH141		X		108	80.0	367	271	300
		DH142		X		183	135	519	383	300
		DH143			X	339	250	1341	989	120

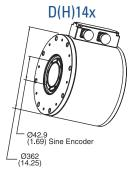
Note 1: Continuous torque with sine encoder feedback. For continuous torque with resolver feedback, see the Performance Data Table.

### Motor Outside / Inside Diameters by Model









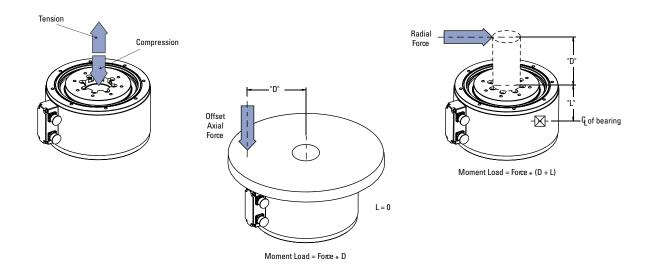
		Maximum N	Maxim	num Axial Lo	ad Ratings		
	Single Bearing Dual Bearing			lbs	l		
Model	lb-ft	N-m	lb-ft	N-m		IDS	kg
D061	53.3	72.3	71.7	97.2			
D062	47.5	64.4	79.5	108	Compression Tension	4500 932	2040 423
D063	43.4	58.9	87.2	118			
D081	62.6	84.9	114	154			
D082	52.3	70.9	131	177	Compression Tension	7400 819	3360 371
D083	39.3	53.3	174	236			
D101	142	192	322	437			5300 637
D102	108	146	279	378	Compression Tension	11700 1405	
D103	72.6	98.4	305	413		55	co.
D141	234	317	472	640			5300 637
D142	134	182	409	555	Compression Tension	11700 1405	
D143	N/A	N/A	391	530		1400	-5.

#### **Application Notes:**

- Axial load rating dynamic values based on an L<sub>10</sub> life rating when motor is mounted on a rigid base and running under normal operation conditions. L<sub>10</sub> life ratings for applications where high rotational accuracy is desired or operation during vibration or shock, please contact customer support at (540) 633-3545, or through email at support@kollmorgen.com.
- vibration or shock, please contact customer support at (540) 633-3545, or through email at support@kollmorgen.com.

  2. Standard motor is not designed for repetitive small angle oscillations less than ± 13°. Please contact customer support for additional options.
- 3. Motor is not intended to be directly coupled to a load which has its own two bearing system.
- Motor may be mounted in any orientation provided the axial (both tension and compression) limits are observed. All
  applications having moment loads in tension should be reviewed by Customer Support.
- 5. All bolts for mounting load and base should be used to ensure stiff coupling.

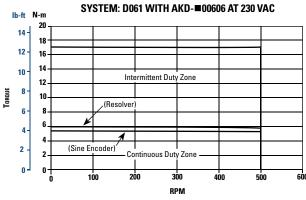
Model	Dim. "L" (in)
D(H)06x	(1.05)
D(H)08x	(1.21)
D(H)10x	(1.58)
D(H)14x	(1.44)

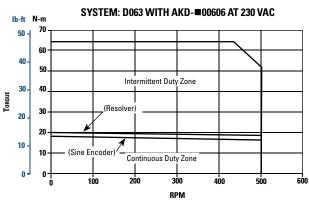


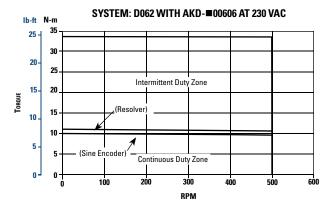
### Housed DDR D06X Performance Data

### 230 VAC

System Performance:		Symbols	Units	D061A/D061M	D062A/D062M	D063A/D063M
Peak Torque		Тр	lb-ft (N-m)	12.5 (16.9)	24.7 (33.5)	47.5 (64.4)
Continuous <sup>1</sup>	Sine Encoder	Tc	lb-ft (N-m)	3.9 (5.3)	7.2 (9.8)	13.1 (17.7)
Torque 40°C	Resolver	Tc	lb-ft (N-m)	4.3 (5.8)	8.0 (10.8)	14.5 (19.7)
Max. Operating Speed		N max	rpm (rps)	500 (8.3)	500 (8.3)	500 (8.3)
	Resolution	-	counts/rev	134,217,728	134,217,728	134,217,728
Sine Encoder System	Repeatability	-	arc/sec	<1	<1	<1
	Accuracy	-	arc/sec	±26	±26	±26
	Resolution	-	counts/rev	134,217,728	134,217,728	134,217,728
Resolver System	Repeatability	-	arc/sec	±2.4	±2.4	±2.4
	Accuracy	-	arc/sec	±270	±270	±270
Mechanical: Weight		Wt	lb kg	20.8 (9.4)	25.0 (11.3)	30.5 (13.8)
Rotor Inertia		Jm	lb-ft-sec <sup>2</sup> (kg-m <sup>2</sup> )	0.0045 (0.0061)	0.0052 (0.0071)	0.0064 (0.0086)
Static Friction Adder for Sealed Units		Tf	lb-ft (N-m)	1.8 (2.4)	1.8 (2.4)	1.8 (2.4)
Max. Dynamic Axel Compressi (See page 11 for Details)	on Load	-	lbf (kg)	4,500 (2,040)	4,500 (2,040)	4,500 (2,040)



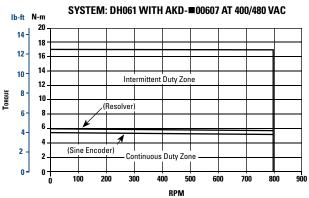


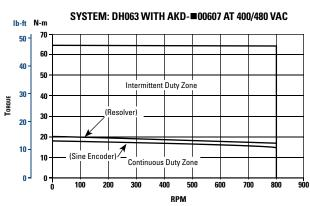


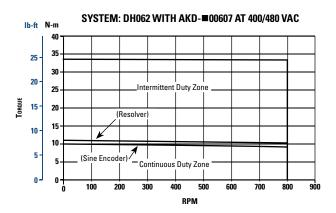
- For 25°C ambient, multiply Tc by 1.06.
   Curves for 230 V applicable to single or three phase input power.

### 400/480 VAC

System Performance:		Symbols	Units	DH061A/DH061M	DH062A/DH062M	DH063A/DH063M
Peak Torque		Тр	lb-ft (N-m)	12.5 (16.9)	24.7 (32.8)	47.5 (64.4)
Continuous <sup>1</sup>	Sine Encoder	Tc	lb-ft (N-m)	3.9 (5.3)	7.2 (9.8)	13.1 (17.7)
Torque 40°C	Resolver	Tc	lb-ft (N-m)	4.3 (5.8)	8.0 (10.8)	14.5 (19.7)
Max. Operating Speed 400/480 V 3 Phase		N max	rpm (rps)	800 (13.3)	800 (13.3)	800 (13.3)
	Resolution	-	counts/rev	134,217,728	134,217,728	134,217,728
Sine Encoder System	Repeatability	-	arc/sec	<1	<1	<1
	Accuracy	-	arc/sec	±26	±26	±26
	Resolution	-	counts/rev	134,217,728	134,217,728	134,217,728
Resolver System	Repeatability	-	arc/sec	±10	±10	±10
	Accuracy	-	arc/sec	±270	±270	±270
Mechanical: Weight		Wt	lb (kg)	20.8 (9.4)	25.0 (11.3)	30.5 (13.8)
Rotor Inertia		Jm	lb-ft-sec <sup>2</sup> (kg-m <sup>2</sup> )	0.0045 (0.0061)	0.0052 (0.0071)	0.0064 (0.0086)
Static Friction Adder for Sealed Units		Tf	lb-ft (N-m)	1.8 (2.4)	1.8 (2.4)	1.8 (2.4)
Max. Dynamic Axel Compressi (See Page 11 For Details)	on Load	-	lbf (kg)	4,500 (2,040)	4,500 (2,040)	4,500 (2,040)

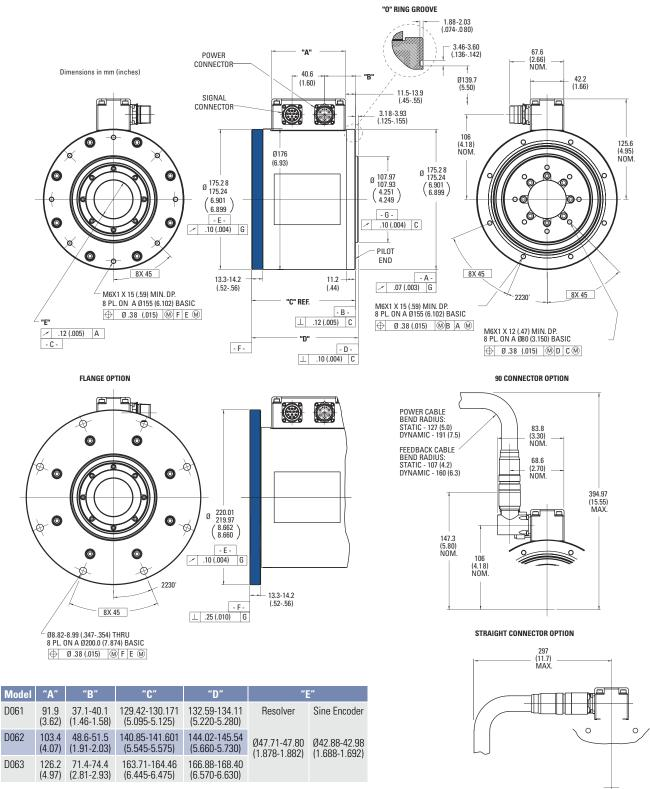







Notes: 1. For 25°C ambient, multiply by 1.06.

# Housed DDR D06X Outline Drawings



Note: Dimensions "C" and "D" increase by 7.90mm (0.311") on sine encoder models with IP65 or IP67 seals.

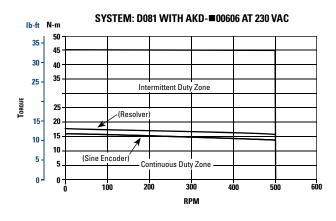
### Notes

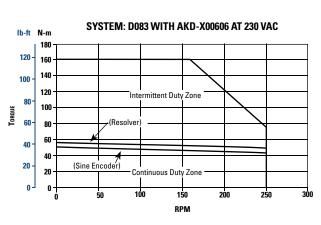


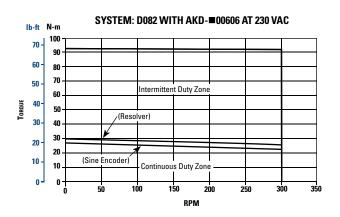
### Housed DDR D08X Performance Data

### 230 VAC

System Performance:		Symbols	Units	D081A/D081M	D082A/D082M	D083A/D083M
Peak Torque		Тр	lb-ft (N-m)	33.2 (45.0)	68.0 (92.2)	118 (160)
Continuous <sup>1</sup>	Sine Encoder	Tc	lb-ft (N-m)	11.7 (15.9)	19.1 (25.9)	37.2 (50.4)
Torque 40°C	Resolver	Tc	lb-ft (N-m)	13.0 (17.6)	21.2 (28.7)	41.3 (56.0)
Max. Operating Speed		N max	rpm (rps)	500 (8.3)	300 (5.0)	250 (4.2)
	Resolution	-	counts/rev	134,217,728	134,217,728	134,217,728
Sine Encoder System	Repeatability	-	arc/sec	<1	<1	<1
	Accuracy	-	arc/sec	±26	±26	±26
	Resolution	-	counts/rev	134,217,728	134,217,728	134,217,728
Resolver System	Repeatability	-	arc/sec	±2.4	±2.4	±2.4
	Accuracy	-	arc/sec	±140	±140	±140
Mechanical: Weight		Wt	lb (kg)	39.5 (17.9)	47.5 (21.5)	63.6 (28.8)
Rotor Inertia		Jm	lb-ft-sec <sup>2</sup> (kg-m <sup>2</sup> )	0.0106 (0.0144)	0.0143 (0.0194)	0.0222 (0.0301)
Static Friction Adder for Sealed Units		Tf	lb-ft (N-m)	2.0 (2.7)	2.0 (2.7)	2.0 (2.7)
Max. Dynamic Axel Compressi (See page 11 for details)	on Load	-	lbf (kg)	7,400 (3,360)	7,400 (3,360)	7,400 (3,360)





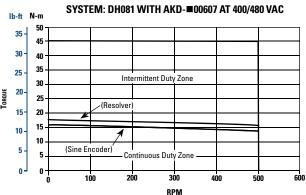


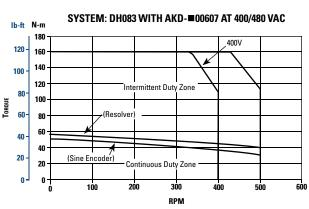
#### Notes:

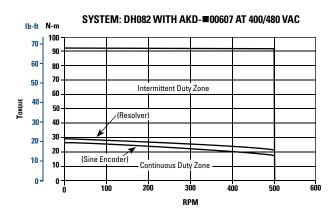
- For 25°C ambient, multiply Tc by 1.06.
   Curves for 230 V applicable to single or three phase input power.

### 400/480 VAC

System Performance:		Symbols	Units	DH081A/DH081M	DH082A/DH082M	DH083A/DH083M
Peak Torque		Тр	lb-ft (N-m)	33.2 (45.0)	68.0 (92.2)	118 (160)
Continuous <sup>1</sup>	Sine Encoder	Tc	lb-ft (N-m)	11.7 (15.9)	19.1 (25.9)	37.2 (50.4)
Torque 40°C	Resolver	Tc	lb-ft (N-m)	13.0 (17.6)	21.2 (28.7)	41.3 (56.0)
Max. Operating Speed 400/480 V 3 Phase		N max	rpm (rps)	500 (8.3)	500 (8.3)	400/500 (6.7/8.3)
	Resolution	-	counts/rev	134,217,728	134,217,728	134,217,728
Sine Encoder System	Repeatability	-	arc/sec	<1	<1	<1
	Accuracy	-	arc/sec	±26	±26	±26
	Resolution	-	counts/rev	134,217,728	134,217,728	134,217,728
Resolver System	Repeatability	-	arc/sec	±2.4	±2.4	±2.4
	Accuracy	-	arc/sec	±140	±140	±140
Mechanical: Weight		Wt	lb (kg)	39.5 (17.9)	47.5 (21.5)	63.6 (28.8)
Rotor Inertia		Jm	lb-ft-sec <sup>2</sup> (kg-m <sup>2</sup> )	0.0106 (0.0144)	0.0143 (0.0194)	0.0222 (0.0301)
Static Friction Adder for Sealed Units		Tf	lb-ft (N-m)	2.0 (2.7)	2.0 (2.7)	2.0 (2.7)
Max. Dynamic Axel Compressi (See Page 11 for Details)	on Load	-	lbf (kg)	7,400 (3,360)	7,400 (3,360)	7,400 (3,360)

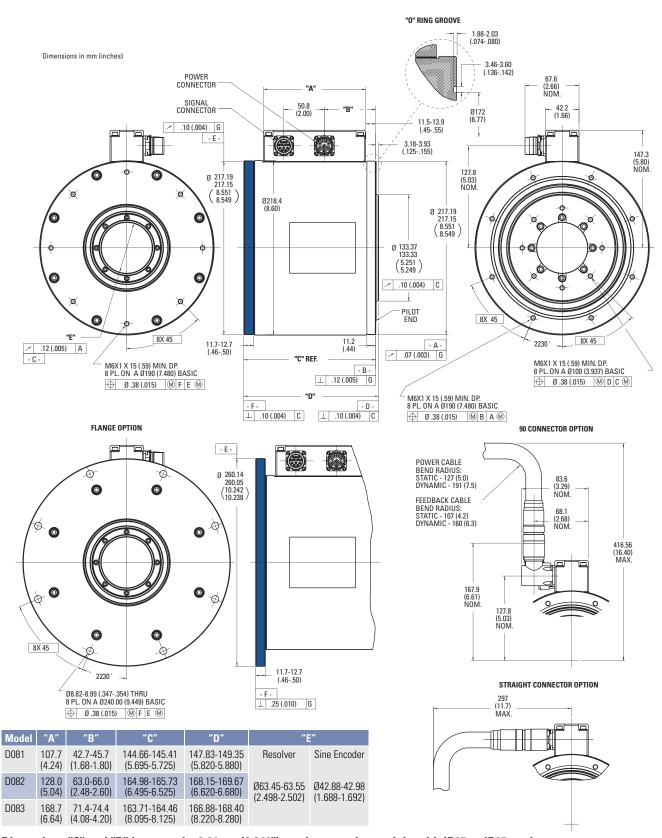







Notes: 1. For 25°C ambient, multiply by 1.06.

# Housed DDR D08X Outline Drawings



Dimensions "C" and "D" increase by 8.64mm (0.340") on sine encoder models with IP65 or IP67 seals.

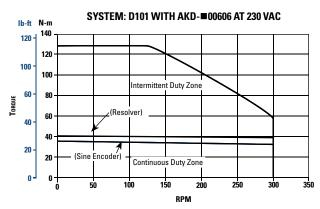
### Notes

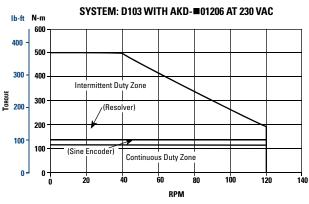


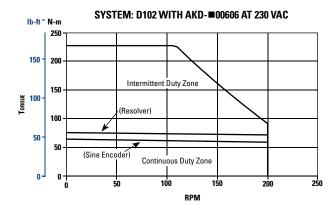
### Housed DDR D10X Performance Data

#### 230 VAC

System Performa	nce:		Symbols	Units	D101A/D101M	D102A/D102M	D103A/D103M
Peak Torque			Тр	lb-ft (N-m)	95.0 (129)	167 (227)	370 (501)
Continuous <sup>1</sup> Sine Encoder		Тс	lb-ft (N-m)	25.5 (34.6)	46.8 (63.4)	85.0 (115)	
Torque 40°C		Resolver	Tc	lb-ft (N-m)	30.0 (40.7)	55.0 (74.6)	100 (136)
Max. Operating Spo	eed		N max	rpm (rps)	300 (5.0)	200 (3.3)	120 (2.0)
	Resolution		-	counts/rev	134,217,728	134,217,728	134,217,728
Sine Encoder System	Repeatability		-	arc/sec	< 1	<1	< 1
e yete	Accuracy		-	arc/sec	±26	±26	±26
	Resolution	esolution		counts/rev	134,217,728	134,217,728	134,217,728
Resolver System	Repeatability		-	arc/sec	±2.4	±2.4	±2.4
	Accuracy		-	arc/sec	±135	±135	±135
Mechanical: Weight			Wt	lb (kg)	69.5 (31.5)	96.5 (43.8)	134 (60.8)
Rotor Inertia		Jm	lb-ft-sec² (kg-m²)	0.0511 (0.0693)	0.0732 (0.0992)	0.129 (0.175)	
Static Friction Adder for Sealed Units		Tf	lb-ft (N-m)	2.6 (3.5)	2.6 (3.5)	2.6 (3.5)	
Max. Dynamic Axel (See Page 11 for De			-	lbf (kg)	11,700 (5,300)	11,700 (5,300)	11,700 (5,300)



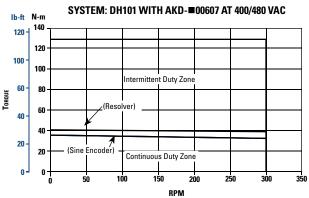


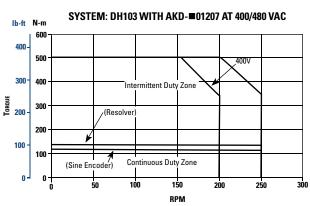


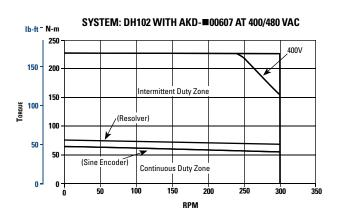
- For 25°C ambient, multiply Tc by 1.06.
   Curves for 230 V applicable to single or three phase input power.

### 400/480 VAC

System Performance:		Symbols	Units	DH101A/DH101M	DH102A/DH102M	DH103A/DH103M
Peak Torque		Тр	lb-ft (N-m)	95.0 (129)	167 (227)	370 (501)
Continuous <sup>1</sup>	Sine Encoder	Tc	lb-ft (N-m)	25.5 (34.6)	46.8 (63.4)	85.0 (115)
Torque 40°C	Resolver	Tc	lb-ft (N-m)	30.0 (40.7)	55.0 (74.6)	100 (136)
Max. Operating Speed 400/480 V 3 Phase		N max	rpm (rps)	300 (5.0/5.0)	300 (5.0/5.0)	200/250 (3.3/4.3)
	Resolution	-	counts/rev	134,217,728	134,217,728	134,217,728
Sine Encoder System	Repeatability	-	arc/sec	<1	<1	<1
	Accuracy	-	arc/sec	±26	±26	±26
	Resolution	-	counts/rev	134,217,728	134,217,728	134,217,728
Resolver System	Repeatability	-	arc/sec	±2.4	±2.4	±2.4
	Accuracy	-	arc/sec	±135	±135	±135
Mechanical: Weight		Wt	lb (kg)	69.5 (31.5)	96.5 (43.8)	134 (60.8)
Rotor Inertia		Jm	lb-ft-sec <sup>2</sup> (kg-m <sup>2</sup> )	0.0511 (0.0693)	0.0732 (0.0992)	0.129 (0.175)
Static Friction Adder For Sealed Units		Tf	lb-ft (N-m)	2.6 (3.5)	2.6 (3.5)	2.6 (3.5)
Max. Dynamic Axel Compression Load (See Page 11 For Details)	on	-	lbf (kg)	11,700 (5,300)	11,700 (5,300)	11,700 (5,300)

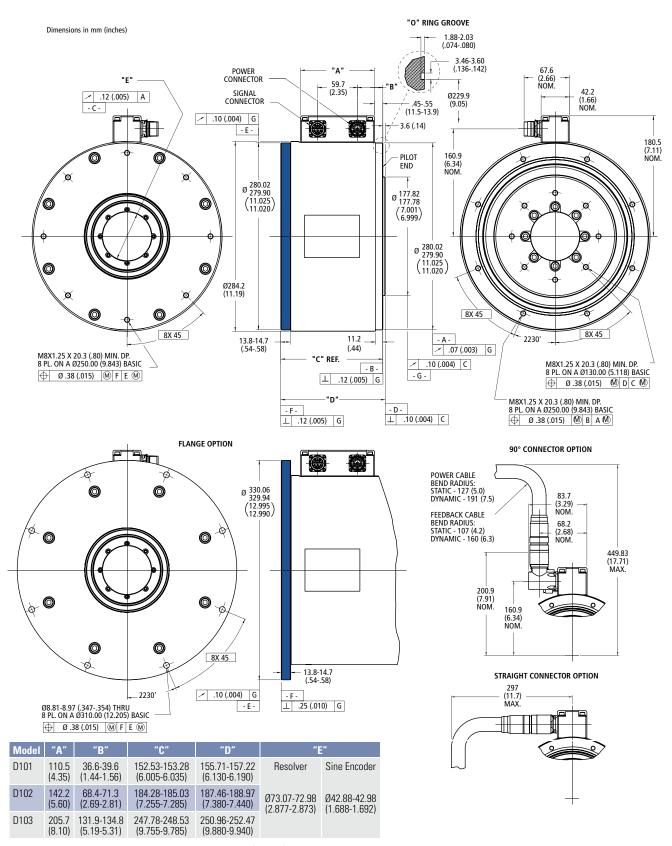







Notes: 1. For 25°C ambient, multiply by 1.06.

# Housed DDR D10X Outline Drawings



Note: Dimensions "C" and "D" increase by 7.57mm (0.298") on sine encoder models with IP65 or IP67 seals.

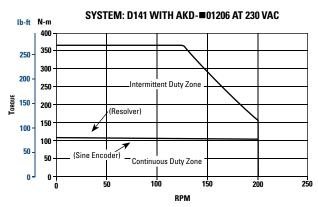
### Notes

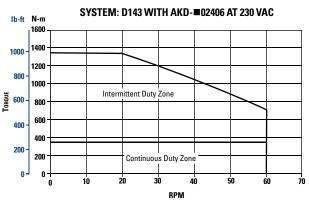


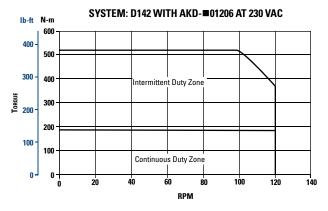
### Housed DDR D14X Performance Data

#### 230 VAC

System Performance:		Symbols	Units	D141M	D142M	D143M
Peak Torque		Тр	lb-ft (N-m)	271 (367)	383 (519)	989 (1341)
Continuous¹ Torque 40°C	Sine Encoder	Tc	lb-ft (N-m)	80.0 (108)	135 (183)	250 (339)
Max. Operating Speed		N max	rpm (rps)	200 (3.3)	120 (2.0)	60 (1.0)
	Resolution	-	counts/rev	134,217,728	134,217,728	134,217,728
Sine Encoder System	Repeatability	-	arc/sec	<1	<1	<1
	Accuracy	-	arc/sec	±26	±26	±26
System Performance:		Symbols	Units	D141M	D142M	D143M
Mechanical: Weight		Wt	lb kg	131 (59.4)	191 (86.6)	323 (146)
Rotor Inertia		Jm	lb-ft-sec <sup>2</sup> (kg-m <sup>2</sup> )	0.120 (0.163)	0.202 (0.274)	0.400 (0.542)
Static Friction Adder for Sealed Units		Tf	lb-ft (N-m)	2.6 (3.5)	2.6 (3.5)	2.6 (3.5)
Max. Dynamic Axel Compressi (See Page 11 for Details)	on Load	-	lbf (kg)	12,700 (5,760)	12,700 (5,760)	12,700 (5,760)



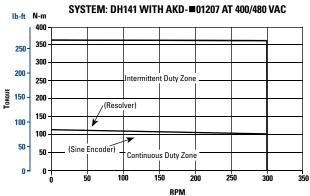


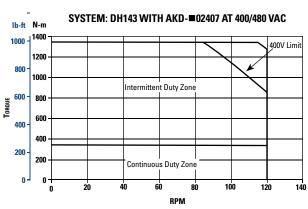


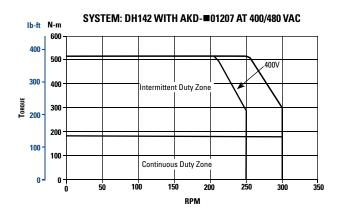
Notes: 1. For 25°C ambient, multiply by 1.06.

### 400/480 VAC

System Performance:		Symbols	Units	DH141M	DH142M	DH143M
Peak Torque		Тр	lb-ft (N-m)	271 (367)	383 (519)	989 (1341)
Continuous¹ Torque 40°C	Sine Encoder	Tc	lb-ft (N-m)	80.0 (108)	135 (183)	250 (339)
Max. Operating Speed 400/480 V 3 Phase		N max	rpm (rps)	300 (5)	250/300 (4.2/5)	120 (2)
	Resolution	-	counts/rev	134,217,728	134,217,728	134,217,728
Sine Encoder System	Repeatability	-	arc/sec	<1	<1	<1
	Accuracy	-	arc/sec	±26	±26	±26
System Performance:		Symbols	Units	DH141M	DH142M	DH143M
Mechanical: Weight		Wt	lb (kg)	131 (59.4)	191 (86.6)	323 (146)
Rotor Inertia		Jm	lb-ft-sec <sup>2</sup> (kg-m <sup>2</sup> )	0.120 (0.163)	0.202 (0.274)	0.400 (0.542)
Static Friction Adder for Sealed Units		Tf	lb-ft (N-m)	2.6 (3.5)	2.6 (3.5)	2.6 (3.5)
Max. Dynamic Axel Compression Load (See Page 11 for Details)		-	lbf (kg)	12,700 (5,760)	12,700 (5,760)	12,700 (5,760)

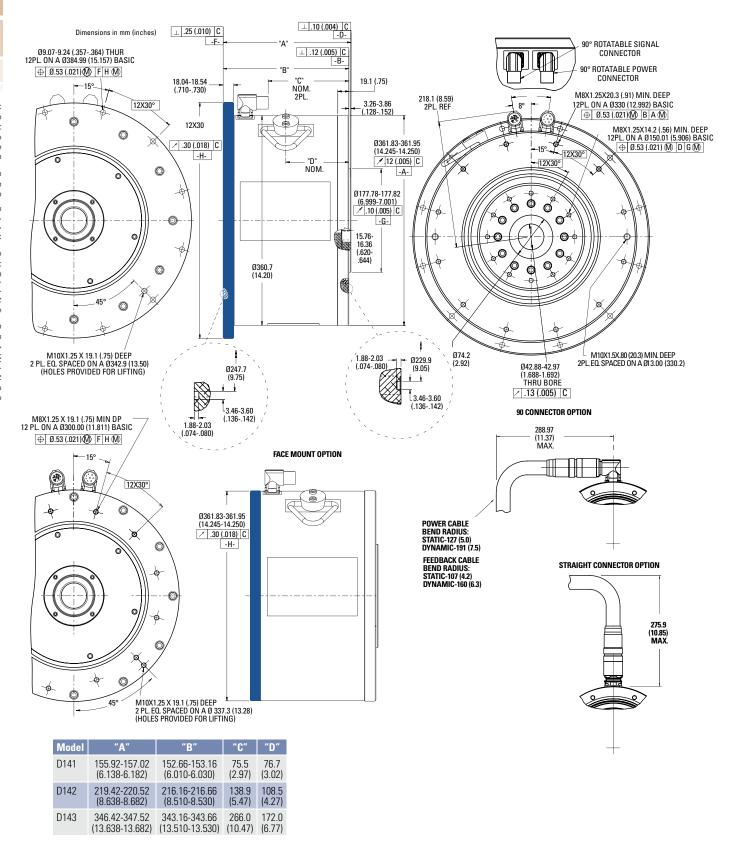






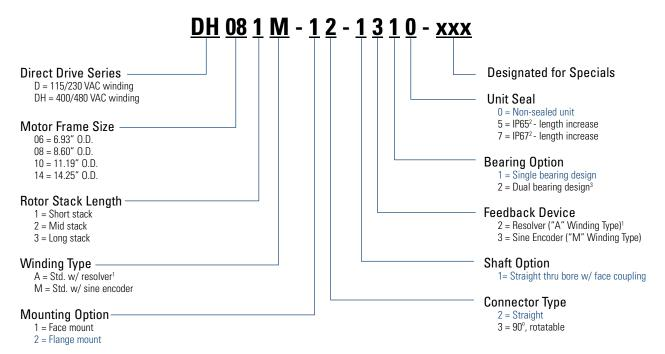
Notes: 1. For 25°C ambient, multiply by 1.06.

# Housed DDR D14X Outline Drawings



### Model Nomenclature

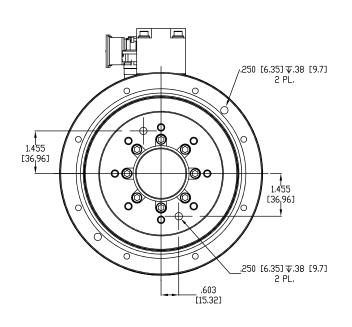
### **Housed DDR Motor**

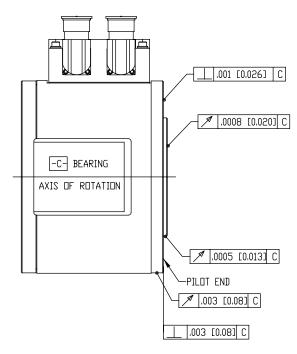


#### Notes:

- 1. Not available on D14x & DH14x.
- 2. Encoder sealed motors have increased length. See outline drawing.
- 3. Standard on D143 & DH143 models.
- 4. Options shown in blue text are considered standard.

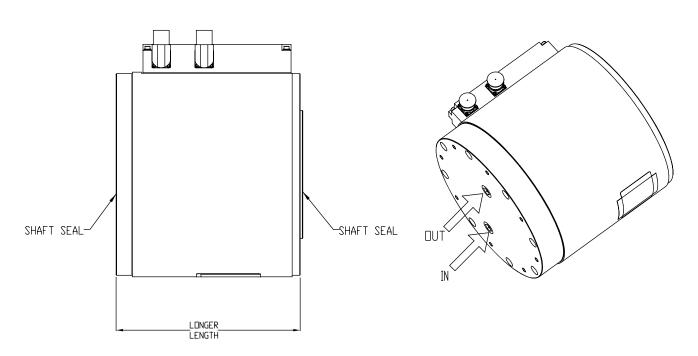
## **Custom Applications**





PRECISION DOWEL PIN HOLES 0.250" FOR CUSTOMER INDEXING

DDR WITH PRECISION TOLERANCE COMPONENTS FOR PRECISE POSITIONING



DDR MOTOR, ENCODER OPTION WITH DUAL SHAFT SEALS, IP67

DDR WITH AIR COOLING OPTION TO INCREASE CONTINUOUS OUTPUT TORQUE

### Co-Engineering Capabilities

Kollmorgen offers 5-day lead-time on nearly 1,000,000 commercial off-the-shelf (COTS) products, all with best-in-class performance and quality.

When COTS is not quite the best way to realize a totally optimized system, Kollmorgen can offer co-engineered solutions to meet your most difficult challenges and advance your competitive position. Drawing on a wealth of knowledge and expertise, our engineering support team will work alongside with you to build a solution that differentiates your machine and improves your bottom line.

Here are just few examples of how Kollmorgen delivers real value to companies likes yours:

What You Need	Why Motion Matters	Kollmorgen Co-Engineering Results		
30% Increase in Throughput	<ul> <li>Low inertia servomotors</li> <li>High bandwidth servo loops</li> <li>Simple, accurate, graphical programming tools</li> </ul>	Using the Kollmorgen Automation Suite <sup>™</sup> graphical camming design tool, Pipe Network <sup>™</sup> and lowinertia AKM <sup>®</sup> servomotors, a major supplier of diabetic test labs increased throughput by more than 30% while improving accuracy and reducing scrap.		
50% Increase in Accuracy and Quality	<ul> <li>Low cogging frameless servomotor</li> <li>Advaced observers and bi-quad filters</li> <li>Fast control loop update rates (.67µs)</li> </ul>	Using our AKD® servo drive, a next-generation CT scanning manufacturer achieved more than 50% improvement in velocity ripple to produce the most accurate and detailed medical images possible while overcoming an extremely high moment of inertia.		
25% Increase in Reliability (Overall Equipment Effectiveness)	<ul> <li>Innovative Cartridge Direct Drive Rotary™ (DDR®) motor</li> <li>Eliminating parts on the machine</li> <li>No additional wearing components</li> </ul>	Using Kollmorgen's award-winning Cartridge DDR® sevomotor technology, we eliminated more than 60 parts in a die-cutting machine and increased the OEE by 25% and throughput by 20%.		
50% Reduction in Waste	<ul> <li>Superior motor/drive system bandwidth</li> <li>DDR technology:         <ul> <li>eliminates gearbox</li> <li>20X more accurate than geared solution</li> </ul> </li> </ul>	We helped a manufacturer of pharmaceutical packaging machines incorporate Housed DDR motors to increase the throughput by 35% and reduce scrap by more than 50% through more accurate alignment of the capsules.		

www.kollmorgen.com

### AKD<sup>®</sup> Servo Drive

Our AKD series is a complete range of Ethernet-based servo drives that are fast, feature-rich, flexible and integrate quickly and easily into any application. AKD ensures plug-and-play commissioning for instant, seamless access to everything in your machine. And, no matter what your application demands, AKD offers industry-leading servo performance, communication options, and power levels, all in a smaller footprint.

This robust, technologically advanced family of drives delivers optimized performance when paired with our best-in-class components, producing higher quality results at greater speeds and more uptime. With Kollmorgen servo components, we can help you increase your machine's overall equipment effectiveness (OEE) by 50%.

### The Benefits of AKD Servo Drive

Optimized Performance in Seconds	<ul> <li>Auto-tuning is one of the best and fastest in the industry</li> </ul>				
	<ul> <li>Automatically adjusts all gains, including observers</li> </ul>				
	<ul> <li>Immediate and adaptive response to dynamic loads</li> </ul>				
	<ul> <li>Precise control of all motor types</li> </ul>				
	Compensation for stiff and compliant transmission and couplings				
Greater Throughput and Accuracy	<ul> <li>Up to 27-bit-resolution feedback yields unmatched precision and excellent repeatability</li> </ul>				
	<ul> <li>Very fast settling times result from a powerful dual processor system that executes industry-leading and patent pending servo algorithms with high resolution</li> </ul>				
	<ul> <li>Advanced servo techniques such as high-order observer and bi-quad filters yield industry-leading machine performance</li> </ul>				
	<ul> <li>Highest bandwidth torque-and-velocity loops. Fastest digital current loop in the market</li> </ul>				
Easy-to-use Graphical User Interface (GUI) for Faster Commissioning and Troubleshooting	<ul> <li>Six-channel real-time software oscilloscope commissions and diagnoses quickly</li> </ul>				
	<ul> <li>Multi-function Bode Plot allows users to quickly evaluate performance</li> </ul>				
	<ul> <li>Auto-complete of programmable commands saves looking up parameter names</li> </ul>				
	<ul> <li>One-click capture and sharing of program plots and parameter settings allow you to send machine performance data instantly</li> </ul>				
	<ul> <li>Widest range of programming options in the industry</li> </ul>				
Flexible and Scalable to Meet any Application	• 3 to 48 Arms continuous current; 9 to 96 Arms peak				
	<ul> <li>Very high power density enables an extremely small package</li> </ul>				
	<ul> <li>True plug-and-play with all standard Kollmorgen servo motors and actuators</li> </ul>				
	<ul> <li>Supports a variety of single and multi-turn feedback devices— Smart Feedback Device (SFD), EnDat2.2, 01, BiSS, analog Sine/ Cos encoder, incremental encoder, HIPERFACE®, and resolver</li> </ul>				
	<ul> <li>Tightly integrated Ethernet motion buses without the need to add large hardware: EtherCAT®, SynqNet®, Modbus®TCP, EtherNet/IP™, PROFINET® RT, SERCOS® III, and CANopen®</li> </ul>				
	<ul> <li>Scalable programmability from base torque-and-velocity through multi-axis master</li> </ul>				

### ► AKD® Servo Drive

The AKD servo drive delivers cutting-edge technology and performance with one of the most compact footprints in the industry. These feature-rich drives provide a solution for nearly any application, from basic torque-and-velocity applications, to indexing, to multi-axis programmable motion with embedded Kollmorgen Automation Suite™. The versatile AKD sets the standard for power density and performance.







Industry-leading power density

### **General Specifications**

120 / 240 Vac 1 & 3 Phase (85 -265 V)	Continuous Current (Arms)	Peak Current (Arms)	Drive Continuous Output Power Capacity (Watts)	Internal Regen (Watts) (Ohms)		Height mm (in)	Width mm (in)	Depth mm (in)	Depth with Cable Bend Radius mm (in)
AKD-x00306	3	9	1100	0	0	168 (6.61)	59 (2.32)	156 (6.14)	184 (7.24)
AKD-x00606	6	18	2000	0	0	168 (6.61)	59 (2.32)	156 (6.14)	184 (7.24)
AKD-x01206	12	30	4000	100	15	196 (7.72)	78 (3.07)	187 (7.36)	215 (8.46)
AKD-x02406	24	48	8000	200	8	247 (9.72)	100 (3.94)	228 (8.98)	265 (10.43)
240/480 Vac	Continuous	Peak	Drive Continuous	Internal Regen (Watts) (Ohms)		Haiabt	Width	Donth	Depth with Cable
3 Phase (187-528 V)	Continuous Current (Arms)	Current (Arms)	Output Power Capacity (Watts)	(Wa	atts)	Height mm (in)	mm (in)	Depth mm (in)	Bend Radius mm (in)
3 Phase	Current	Current	Capacity	(Wa	atts)	mm	mm	mm	mm
3 Phase (187-528 V)	Current (Arms)	Current (Arms)	Capacity (Watts)	(Wa (Oh	atts) nms)	mm (in)	mm (in)	mm (in)	mm (in) 221
3 Phase (187-528 V) AKD-x00307	Current (Arms)	Current (Arms)	Capacity (Watts) 2000	(Wa (Oh 100	atts) ams)	256 (10.08)	70 (2.76)	185 (7.28)	mm (in) 221 (8.70)
3 Phase (187-528 V) AKD-x00307 AKD-x00607	Current (Arms)	Current (Arms)  9	Capacity (Watts) 2000 4000	(W: (OF	33 33	256 (10.08) 256 (10.08)	70 (2.76) 70 (2.76)	mm (in)  185 (7.28)  185 (7.28)	mm (in) 221 (8.70) 221 (8.70)

Note: For complete AKD model nomenclature, refer to page 34.









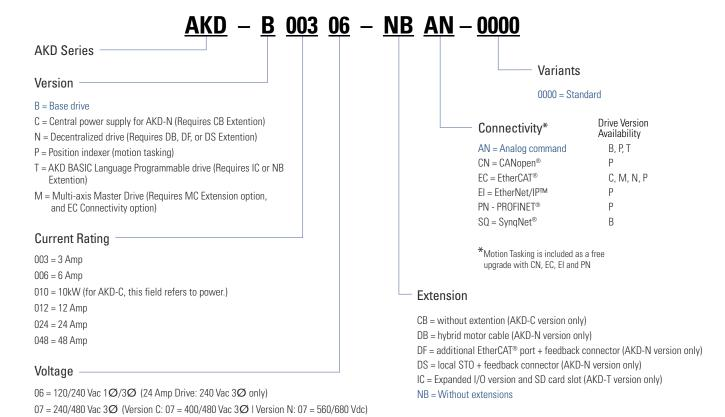






### Model Nomenclature

### **AKD® Servo Drive**



Note: Options shown in blue text are considered standard.

### MOTIONEERING® Online

MOTIONEERING® Online — Kollmorgen has revamped, modernized and put online one of the most respected applications sizing programs of the last 20 years. You now can access this application sizing and selection tool wherever you have access to the internet. MOTIONEERING Online is just a start of a series of releases that will empower you to optimize solutions for your toughest applications. Sizing frameless motors and drive systems has never been easier. Using a mechanism project concept for collecting and saving multiple axes of load information, MOTIONEERING® Online can automatically calculate application results and compare against a catalog of systems - recommending the most optimized set of Kollmorgen system solutions available.

Versatile units-of-measure selection options for mechanism and motion profile data-entry, with the ability to convert data into other available units, makes this a convenient international tool. A user-friendly Help file teaches program functions and algorithms used to provide results.

### **Mechanism Projects**

- · Direct drive entry, lead screw, conveyor
- Rack and pinion, nip rolls
- Direct Drive Rotary
- Electric Cylinder
- · Direct data entry





### **Solution Set Search Screen**

- · Color-coded indication of system's ability to meet application requirements
- Review system components specifications
- Save, print, or create a pdf application report
- Evaluate system performance curve with application points

### **MOTIONEERING® Online Features:**

- Inertia Calculator lets you build up inertia based on odd shapes by additive or subtractive methods
- Custom Motion Profile easy to add entire segments or copy segments to repeat
- Environmental Factor takes into account your ambient temperature
- Project by Project Units You can tailor your units on a project by project basis, or use the global units settings

### **MOTIONEERING Online Supported Browsers**

IE. Chrome, Firefox, Safari



www.kollmorgen.com/motioneering

#### **About Kollmorgen**

Since its founding in 1916, Kollmorgen's innovative solutions have brought big ideas to life, kept the world safer, and improved peoples' lives. Today, its world-class knowledge of motion systems and components, industry-leading quality, and deep expertise in linking and integrating standard and custom products continually delivers breakthrough motion solutions that are unmatched in performance, reliability, and ease-of-use. This gives machine builders around the world an irrefutable marketplace advantage and provides their customers with ultimate peace-of-mind.

For assistance with your application needs in North America, contact us at: 540-633-3545, support@kollmorgen.com or visit www.kollmorgen.com for a global contact list.



### **KOLLMORGEN**

### Because Motion Matters™

Kollmorgen 203A West Rock Road Radford, VA 24141 USA Phone: 1-540-633-3545 Fax: 1-540-639-4162 Kollmorgen Europe GmbH Pempelfurtstraße 1 40880 Ratingen Germany Phone: +49 (0) 2102 9394 0

Fax: +49 (0) 2102 9394 3155

Kollmorgen Asia Floor 4, Building 9, No. 518, North Fuquan Road, Changning District, Shanghai 200335, China Phone: + 86 400 661 2802 Kollmorgen Aerospace and Defense 501 West Main Street Radford, VA 24141 USA Phone: 1-540-731-5668 Fax: 1-540-731-5679